ANNUAL REPORT



Featured Courthouse - Oxford County Superior Court - South Paris, Maine



CREATED BY THE MAINE SUPREME JUDICIAL COURT IN 1978 TO GOVERN THE CONDUCT OF LAWYERS AS OFFICERS OF THE COURT

2016 ANNUAL REPORT OF THE BOARD OF OVERSEERS OF THE BAR

Table of Contents

| Introduction1 |
|---|
| Mission Statement |
| Board Leadership and Staff1 |
| Maine Bar Rules Amendments 2 |
| Boards and Commissions 2 |
| Overview of the Attorney Disciplinary Process |
| Central Intake Office |
| Grievance Complaints |
| Fee Arbitration Commission5 |
| Professional Ethics Commission5 |
| Education and Outreach |
| Professional Update for Maine Lawyers and Judges7 |
| Registration7 |
| Funding |
| Recognizing Volunteers |
| Statistics |
| Grievance Complaints14 |
| Fee Arbitration Petitions20 |
| Registration Statistics |



Board of Overseers of the Bar 2016 Annual Report

INTRODUCTION

The Board of Overseers of the Bar was created by the Maine Supreme Judicial Court in 1978 as an independent administrative body to govern the conduct of lawyers as officers of the Court. The Board regulates attorney conduct by enforcing the Maine Bar Rules and the Maine Rules of Professional Conduct (Rules) adopted by the Court. The purpose of those Rules is to provide appropriate standards for attorneys with respect to their practice of the profession of law, including, but not limited to, their relationship with their clients, the general public, other members of the legal profession, the courts, and other agencies of this state.

The Board appoints members to three Commissions established by the Maine Bar Rules: the Grievance Commission, the Fee Arbitration Commission, and the Professional Ethics Commission. Three-member panels of the Fee Arbitration Commission and the Grievance Commission conduct their duties and responsibilities as defined in the Maine Bar Rules. Each panel is comprised of two attorneys and one public member. The Professional Ethics Commission, consisting of eight attorneys, issues formal written advisory opinions to the Court, Board, Grievance Commission, Bar Counsel, and members of the Maine bar. Those opinions involve the interpretation and application of the Maine Rules of Professional Conduct related to specific questions about lawyer conduct.

In 2015, the Maine Supreme Judicial Court established a Guardian ad Litem Review Board as an independent unit within the Board of Overseers to administer the regulation of guardians ad litem. The GAL Review Board's responsibilities include:

- proposing rules of procedure for the Guardian ad Litem Review Board Complaint System for promulgation by the Maine Supreme Judicial Court and to comment on the enforceability of existing and proposed Maine Rules for Guardians ad Litem;
- annually registering rostered guardians ad litem;
- resolution of complaints made against guardians ad litem, and administration of the continuing education requirements for guardians ad litem.

MISSION STATEMENT

The Board's mission is to encourage and promote competent and ethical practice by members of the Maine Bar, and to make these standards known to members of the public so that they have confidence in the legal profession in Maine.

The Board accomplishes its mission by:

- registering and regulating attorneys licensed to practice in Maine;
- approving and providing continuing legal education programs;
- requiring that all attorneys licensed to practice in Maine have met the Maine Supreme Judicial Court's continuing legal education standards;
- providing guidance to attorneys on ethical issues through written advisory opinions issued by the Professional Ethics Commission, as well as an ethics helpline;
- informing members of the public of their rights concerning proper attorney behavior and the availability of fee arbitration;

- enforcing Maine's code of ethics for attorneys; and
- endeavoring to achieve the best possible legal representation of clients through all of these measures.

BOARD LEADERSHIP AND STAFF

The Maine Supreme Judicial Court appoints Board members to oversee the operations of the organization. The Board is composed of six lawyers and three members of the public. Public members are appointed by the Court on the recommendation of the Governor. Board members may serve two consecutive three-year terms.

Board Members

Richard P. Dana, CPA — Cape Elizabeth Cathy A. DeMerchant (Vice Chair) — Augusta Mary A. Denison, Esq. — Winthrop Barbara H. Furey, Esq. — Portland Christopher L. Gaunce — Waterville Benjamin Rogoff Gideon, Esq. — Lewiston

Board Staff

Susan E. Adams, CLE/Registration Coordinator Jody A. Breton, Registration Clerk Paul W. Chaiken, Special Counsel J. Scott Davis, Bar Counsel Aria Eee, Deputy Bar Counsel KirstenM. Eubank, Assistant to Bar Counsel Alan P. Kelley, Assistant Bar Counsel Judson Esty-Kendall, Esq. — Bangor Margaret K. Minister, Esq. — Portland Victoria Powers, Esq. (Chair) — Portland <u>Court Liaison</u> The Honorable Joseph M. Jabar – Augusta

Angela M. Morse, Board Clerk Jennifer M. Pare, Administrative Assistant Jacqueline M. Rogers, Executive Director Donna L. Spillman, Senior Assistant to Bar Counsel Marilyn L. Ware, Executive Director Assistant

MAINE BAR RULES AMENDMENTS

The Board is charged with the continuous study of the bar and its relation to the public and the courts for the purpose of making recommendations to the Court with respect to changes, additions, or deletions to the Maine Bar Rules. The following is a summary of proposed amendments submitted to the Maine Supreme Judicial Court:

Rule 6 - Maintenance of Trust Accounts in Approved Institutions: IOLTA

Amendments were proposed to properly reference the Maine Justice Foundation which in 2016 replaced the Maine Bar Foundation as the bar's agency that helps those individuals desperate for civil legal aid in Maine.

Rule 13 – Disciplinary Rules of Procedure

It was proposed that identical amendments be made to Rules 13(d)(2) and 13(e)(6) requiring full disclosure of a respondent attorney's complete sanction history to complaint review panels in a manner identical to that already authorized and utilized by hearing panels.

Rule 17 – Discovery

Proposed amendments were submitted to have the discovery provisions for Court proceedings under Rule 17(b) mirror the same proceedings in place at the Grievance Commission Hearing Panel level by Rule 17(a), regardless of whether such a Commission hearing actually occurred.

Rule 18 – Access to Disciplinary Information

Amendments were proposed to include the same exceptions to the general confidential investigation and processing of grievance complaints as had been present within former Maine Bar Rule 7.3(k). The omission of those exceptions within current Rule 18 appeared to have been inadvertent.

OVERVIEW OF THE ATTORNEY DISCIPLINARY PROCESS

The purpose of the lawyer disciplinary system is to protect the public, the courts, and the legal profession from attorneys who do not meet their ethical responsibilities under the Maine Bar Rules and the Maine Rules of Professional Conduct.

The Maine Supreme Judicial Court has inherent jurisdiction over members of the legal profession in Maine, and matters of attorney discipline. The Court has the power to promulgate and, in its discretion, amend the rules regarding attorney discipline, including the Maine Bar Rules and the Maine Rules of Professional Conduct. The Court established the Board of Overseers of the Bar as its disciplinary arm, appoints its Board members, and designates those who shall serve as Board Chair and Vice Chair. The Court has the exclusive authority to impose the most severe disciplinary sanctions: suspension and disbarment.

CENTRAL INTAKE OFFICE

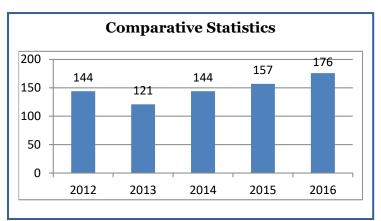
The Central Intake Office provides assistance to members of the public who may wish to lodge a complaint against a licensed Maine attorney. The Central Intake Office is staffed by the Board Clerk who is a licensed Maine attorney. While the Central Intake Office does not provide legal advice, it provides the expertise needed to assist complainants in identifying problems and stating their complaints, suggest alternative ways to deal with a dispute, and make timely referrals to appropriate alternate agencies.

The Central Intake also screens and dockets all new grievance complaints submitted to the Board. If the Board Clerk determines that a grievance complaint does not allege professional misconduct, the complaint will be dismissed and the complainant will receive a written explanation for the dismissal. The complainant has twenty-one days to request that a public member (non-attorney) of the Board or the Grievance Commission review the dismissal. In 2016, the Central Intake Office dismissed 67 grievance complaints of which six public member review requests were received.

3

GRIEVANCE COMPLAINTS

A Grievance Commission File (GCF) is a complaint regarding the conduct of a licensed Maine attorney where there is an allegation of a Maine Rules of Professional Conduct violation. An investigation is undertaken and the complaint is sent to the respondent attorney with instructions to submit a written response to Bar Counsel. In 2016, Bar Counsel docketed 176 Grievance Commission Files. Following investigation, Bar Counsel may dismiss a



Grievance Commission File after a determination that a professional conduct violation did not occur. In instances where Bar Counsel determines that misconduct did occur, the Grievance Commission File will be reviewed by a three-member panel of the Grievance Commission pursuant to revised Maine Bar Rule 13(d). These reviews are not hearings nor open to the public, and neither the respective complainant nor the respondent attorney participate in the review. Bar Counsel issues a recommended disposition; however, the panel is not bound to Bar Counsel's recommendation. After review, the panel may dismiss a case where no misconduct is found, dismiss a case with a warning where there is minor misconduct that is unlikely to be repeated, or, in cases of suspected more serious misconduct, direct Bar Counsel to file formal charges.

If a matter is to be resolved by a formal proceeding, Bar Counsel prepares and files formal charges with the Board Clerk. The Board Clerk then assigns the Grievance Commission File to a new three-member panel of the Grievance Commission for hearing. Grievance Commission panels hold public disciplinary hearings in accordance with Maine Bar Rule 14(a).

At the hearing, the parties are entitled to be heard, to present evidence, and to cross-examine witnesses. Following the disciplinary hearing, the panel shall issue a written report containing its findings of fact, conclusions of law, and application of any relevant factors with respect to appropriate sanctions for misconduct. In 2016, the Grievance Commission issued 24 hearing decisions pursuant to Maine Bar Rule 13(e)(9). At the close of 2016, there were 40 pending GCF matters.

Bar Counsel Dispositions

Stay Issued......4

Grievance Commission Dispositions

Case Review

| Deferral | 2 |
|-----------------------------|---|
| Dismissal | 6 |
| Dismissal with Warning 1 | 7 |
| Probable Cause for Hearing1 | 8 |

Single Justice/Law Court Dispositions

| Administrative Reinstatement |
|------------------------------|
| Approved6 |
| Disbarment 1 |
| Receivership |
| Appointment11 |
| Discharge 12 |
| Reciprocal Discipline |
| Reprimand 1 |
| Suspension 1 |
| |

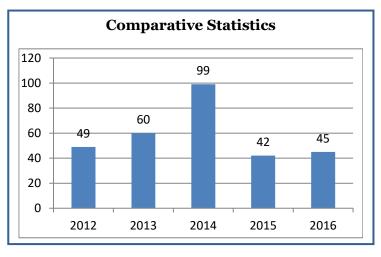
| Surrender2 | 2 |
|---|---|
| Suspended Suspension with Probation | 1 |
| Suspended Suspension with Probation and Monitoring | 1 |
| Suspension Terminated | 1 |
| Miscellaneous | |
| Decision Affirmed | 1 |
| Decision Stayed | 1 |
| Information Authorized | 1 |
| Judgment Affirmed | 1 |

FEE ARBITRATION COMMISSION

The Fee Arbitration Commission provides for the arbitration of disputes concerning attorney fees. When informal attempts at settlement are unsuccessful, fee arbitration provides clients (Petitioners) and licensed Maine attorneys (Respondents) with an impartial and expeditious out-of-court option for resolving fee disputes. Proceedings before the Fee Arbitration Commission are initiated by the filing of a completed Fee Arbitration Petition.

The Board docketed 45 fee arbitration petitions in 2016. Over the course of the year, 20 fee dispute matters were dismissed, settled or withdrawn prior to hearing.

If settlement efforts prove unsuccessful, Fee Arbitration hearings are scheduled before threemember panels of the Board's Fee Arbitration Commission. The Fee Arbitration Commission consists of five geographically distributed panels comprised of lawyers and non-lawyers. Each panel is comprised of two lawyers and one non-lawyer public



member of the Commission. At Fee Arbitration hearings, the convened panel takes testimony, considers relevant and material evidence, and requests additional evidence as necessary to understand and resolve the dispute. The parties are entitled to be heard, to present evidence, and to cross-examine witnesses. The decision of the arbitration panel is expressed in a written Award and Determination accompanied by a Confidential Addendum outlining the specific reasons for an award. In 2016, Fee Arbitration Commission Panels heard and rendered Awards in 24 cases. Of those cases, the Commission decided in favor of the petitioner in 11 matters and in favor of the respondent attorney in 13 cases. At year-end, 14 fee arbitration matters remained pending.

Fee Arbitration Commission Dispositions

| Award to Petitioner 11 Dis | smissed/Settled20 |
|----------------------------|-------------------|
|----------------------------|-------------------|

PROFESSIONAL ETHICS COMMISSION

Award to Respondent.....13

The Professional Ethics Commission (PEC) issues advisory opinions to the Court, Board, Bar Counsel, and to the Grievance Commission on matters involving the interpretation and application of the Maine Rules of Professional Conduct (MRPC) to specific issues and questions. The PEC also issues advisory opinions on ethical questions posed by members of the bar. In 2016, the PEC issued two formal opinions:

Opinion 213, Confidentiality Restrictions Concerning Old Inactive Client Files Having Potential Historical Significance.

The question presented was under what circumstances may a law firm donate very old inactive client files with historical significance to a library or educational institution? The PEC concluded that absent a reasonably reliable indication of informed consent or some other exception to the confidentiality restrictions imposed by M. R. Prof. Conduct 1.6, or a meaningful ability to determine the materials held by the attorney were not client "confidences" or "secrets," the attorney may not divulge the confidential materials in that attorney's possession despite the passage of time and the possible historical significance of those materials.

Opinion 214, Providing Advice Concerning Maine's Medical Marijuana Act – Proposed Revisions to M. R. Prof. Conduct 1.2(e).

In this opinion, the PEC once again discussed the problems and ethical issues involved under M. R. Prof. Conduct 1.2 for attorneys providing advice or assistance to clients reference Maine's Medical Marijuana Act, which conflicts with the Federal statutory prohibition against the distribution and possession of marijuana. Accordingly, based upon a reevaluation of its earlier Opinion 199 (July 7, 2010), it recommended that Rule 1.2 be amended (consistent with similar changes enacted by other states) to include language that allows a lawyer to "...(3) counsel or assist a client regarding conduct expressly permitted by Maine law, provided that the lawyer counsels the client about the legal consequences, under applicable law, of the client's proposed conduct." *

*After a studied review and consideration of that proposed amendment as set forth within Opinion 214, the Advisory Committee on the Rules of Professional Conduct declined to submit that suggested Rule amendment to the Court. As a result, upon its own further review and analysis, on March 1, 2017 the PEC issued Opinion 215 that basically replaces Opinion 214 on this subject. Accordingly, in Opinion 215 the PEC opined that, "...notwithstanding current federal laws regarding use and sale of marijuana, Rule 1.2 is not a bar to assisting clients to engage in conduct that the attorney reasonably believes is permitted by Maine laws regarding medical and recreational marijuana..."

A complete list of the PEC's current formal opinions is published on the Board's website.

EDUCATION AND OUTREACH

MCLE Seminars Approved by the Board

In conjunction with annual registration, the Board administers attorney compliance with Maine Bar Rule 5 – Continuing Legal Education (formerly Maine Bar Rule 12). Active attorneys are required to annually complete eleven hours of approved continuing legal education programming, including one hour of ethics or professionalism. In 2016, the Board approved 3099 courses that were submitted by 475 providers, offering a wide variety of live and self-study options.

CLE Presentations

The Board is committed to educating lawyers about the ethical considerations surrounding their law practice and ways to avoid common rule violations. In December 2016, the Board also co-sponsored a free seminar with the Maine State Bar Association entitled, "The 6th Annual Legal Ethics Seminar." Attended by more than 200 attorneys, the seminar included topics such as fiduciary service, "the Home Court Act," paperless office and Proactive Management-Based Regulation. Speakers offered their perspectives on current practices and related professional standards and ethical concerns. The Board was fortunate to have jurists, practitioners and other professional regulators join in its annual presentation.

Speaking Engagements

As part of this ongoing initiative, the Board presented at 32 CLEs across the state, partnering with the MSBA, various county bars and other legal entities to provide education on multiple ethics topics. Through those educational opportunities, Bar Counsel offered guidance on practice management, how to avoid ethical problems, updates on disciplinary decisions, and trends in the realm of ethics and professionalism. Bar Counsel welcomes the opportunity to provide CLE presentations to Maine lawyers and members of their staff on issues concerning ethics and professional responsibility.

Ethics Helpline

Bar Counsel, through the Ethics Helpline, provides informal ethics and professional responsibility advice to Maine attorneys. Members of the bar are encouraged to speak with Bar Counsel to discuss ethical dilemmas. Bar Counsel will only provide such advice

concerning the conduct of the inquiring attorney or another member of that attorney's law firm. Maine Bar Rule 2(c) prohibits Bar Counsel from advising an inquiring attorney about another attorney's actual or hypothetical conduct. *See also* Advisory Opinions #67 and #171. In 2016, Bar Counsel fielded 884 helpline calls; by comparison, 822 calls were received in 2015. The top ten subjects of inquiry were:

- 1. Conflicts of Interest
- 2. Practice Management Concerns
- 3. Client Confidentiality
- 4. Termination/Withdrawal from Representation
- 5. Contact with Opposing Counsel

- 6. Grievance and Discipline Process
- 7. Client with Diminished Capacity
- 8. Fees Concerns
- 9. Trust Accounts/Financial Concerns
- 10. Reporting Professional Misconduct

Publications

The Board publishes a Handbook for a Receiver of the Law Practice of a Disabled or Missing or Deceased ("DMD") Maine Attorney and a Practice Closing Guide. Both publications are available in PDF format on the Board's website. The Board also publishes and distributes brochures to the public regarding how to file a grievance complaint and/or a fee arbitration petition.

PROFESSIONAL UPDATE FOR MAINE LAWYERS AND JUDGES

As part of the Board's ongoing educational outreach to members of the bar, the Board publishes a bi-monthly digital newsletter entitled *Professional Update for Maine Lawyers and Judges*. In addition to administrative updates, statistical data, notice of rule amendments and Court news, Bar Counsel publishes a regular feature entitled *Bar Counsel Notes* which provides timely ethical guidance to members of the bar. The newsletter regularly features "Enduring Ethics Opinion" concerning earlier advisory opinions issued by the Professional Ethics Commission that remain relevant and in effect under the Maine Rules of Professional Conduct.

REGISTRATION

The Board maintains a roster of attorneys who are active members of the Maine bar, as well as records of inactive, resigned, suspended, and disbarred attorneys. At year-end, the active registration roster total was 5,319, representing an increase of seventeen attorneys over the prior year or .032%.

Demographics

- At year-end, the Maine bar had 5,319 active members, of which 3,939 (74%) were resident attorneys. The roster increased by seventeen attorneys over the prior year.
- A majority of the resident attorneys 51% resided or practiced in Cumberland County. The next most populous counties were Kennebec (12%), Penobscot (9%) and York (8%).
- **Registration Statistics** Resident Active deral Judiciar 3,818 Emeritus e Judiciary 5 Federal Judiciary 12 Maine Judiciary 74 Law Clerk 30 Subtotal: 3,939 Non-Resident Active Subtot 1,377 Law Clerk 1.38025 3 Subtotal: 1,38025 Total: 5,319
- Approximately 44% of resident attorneys are over the age of 60 and 12% are under 35. Forty-two percent of the younger resident attorneys work or reside in Cumberland County.

THE ETHICS HELPLINE NUMBER IS 207-623-1122

- The average age of all active attorneys was 52.3 years old. Attorneys ranged in age from 24 to 94 years old.
- Overall, there are more men than women attorneys in Maine. Men accounted for 64% and women accounted for 36%.
- The majority of resident active attorneys, 65%, were in private practice.

Administrative Suspensions

Maine Bar Rule 4 requires attorneys to annually renew their license with the Board. In 2015, 65 attorneys were administratively suspended for failing to complete the registration process.

Registration demographic statistics show that 71% of Maine's resident attorney population is concentrated in three counties: Cumberland, Kennebec, and Penobscot. Age demographics show that 21% of the resident bar is younger than 40, 44% are between the ages of 40 and 59, and that 35% are 60 years or older

Statistics also show that women make up 36% of the bar and men represent 64% of the bar.

FUNDING

Although the Board is subject to the oversight of the Maine Supreme Judicial Court, the Board receives no public taxpayer monies to subsidize its operations. The Board operates on a fiscal year July 1 through June 30. The Board's annual budget is reviewed and approved by the Court. At the conclusion of each fiscal year an audit of the Board's financial statements is conducted pursuant to the Maine Bar Rules. As of June 30, 2015, the Fund Balance stood at \$703,564.

RECOGNIZING VOLUNTEERS

The Board fulfills its mission with the assistance of volunteer attorneys and members of the public. Collectively, they devote hundreds of hours each year to protect the public. The work of the Board could not be accomplished without the donation of their time, talent, and expertise.

RECEIVER RECOGNITION

Lawyers are specially appointed by the Court pursuant to Maine Bar Rule 32 to wind down the practices of attorneys that are determined to be disabled, missing, deceased, or disqualified from practice due to discipline. As a service to the public and the bar, Receivers have donated countless hours to ensure that clients and the public are protected. The Board conveys its appreciation to the following attorneys for their dedicated efforts toward completion of their Receiver work in 2016:

Anthony Beardsley, Esq. Acadia Law Group, Ellsworth Harry Center, Esq. — Woodman Edmands Danylik Austin Smith & Jacques, P.A, Biddeford Donald Gasink, Esq. — Augusta Kurt Klebe, Esq. — Verrill Dana, LLP Portland

Bruce R. Johnson, Esq. — Johnson & Associates, York Jane Makela, Esq. — Cumberland Sarah McDaniel, Esq. — Douglas McDaniel Campo & Schools, LLC, PA, Westbrook Anita M. St. Onge, Esq. — Portland Marsha Weeks Traill, Esq. — Gorham Michael Wiers, Esq. — Newport Roberta Winchell, Esq. — Winchell Law, Bangor Lester Wilkinson, Esq. — Lipman & Katz, Augusta

PROFESSIONAL ETHICS COMMISSION

The Professional Ethics Commission is a body of eight-members appointed by the Board of Overseers of the Bar pursuant to Maine Bar Rule 8.

Robert J. Stolt, Esq., Chair — Augusta James M. Bowie, Esq. — Portland John B. Cole, Esq. — Lewiston Rita M. Farry, Esq. — Yarmouth David L. Herzer, Jr., Esq. — Portland Barry K. Mills, Esq. — Ellsworth Anne-Marie L. Storey, Esq. — Bangor Allan A. Toubman, Esq. — Rockland

GRIEVANCE COMMISSION

Members of the Grievance Commission are appointed by the Board of Overseers of the Bar pursuant to Maine Bar Rule 9.

Sarah McPartland-Good, Esq. Chair - Orono Robert S. Hark, Esq. Vice Chair- Portland David S. Abramson, Esg. - Portland John Alfano – Biddeford Stephanie P. Anderson, Esg. - Portland John J. Aromando, Esq. - Portland Michael W. Arthur, LCPC – Brunswick Daniel P. Belyea - Bangor Frank H. Bishop, Esq. – Presque Isle Celine M. Boyle, Esq. – Saco M. Ray Bradford, Jr., Esq. - Bangor L. Dennis Carrillo, Esq. - Waterville Margaret T. Clancey - Orono Peter Clifford, Esg. – Kennebunk Teresa M. Cloutier, Esq. – Augusta Sallie M. Crittendon – Harpswell Richard P. Dana, C.P.A. – Cape Elizabeth Steven E. Diaz, MD – Waterville Emilie Van Eeghen – Canaan David J. Fletcher, Esq. – Calais Robert S. Frank, Esq. – Portland John P. Gause, Esq. - Bangor

Franklin D. Gooding - Saco Catherine L. Haynes, Esq. – Ellsworth Jennifer E. Hoopes, Esq. - Portland A.J. Hungerford, Esq. – Portland Jonathan Huntington, Esq. – Wayne Gretchen L. Jones, Esq. – Brunswick Thomas H. Kelley, Esg. - Portland Jud Knox – York Justin D. LeBlanc, Esq. - Portland Sophia Leotsakos-Wilson - Orono James A. McKenna III, Esq. – Hallowell Cynthia M. Mehnert, Esg. - Bangor Catherine C. Miller, Esq. - Portland Elizabeth Shradel Miller – Augusta James Edward Nelson - Saco Margaret J. Palmer, Ph.D. – New Gloucester Carolyn A. Silsby, Esq. - Augusta Diane A. Tennies Ph.D., LADC - Bangor Lisa K. Toner, Esq. – Portland Harold Stewart, Esq. - Presque Isle Vendean V. Vafiades, Esg. - Portland Milton R. Wright – Readfield

Members of the Grievance Commission are appointed by the Board of Overseers of the Bar pursuant to Maine Bar Rule 7.

Daniel J. Mitchell, Esq., Chair - Portland Rebecca A. Cayford, Esq., Vice Chair-Skowhegan Brett D. Baber, Esq. - Bangor Edmond J. Bearor, Esq. - Bangor Paul F. Bolin - Bangor Michael J. Colleran, Esq. - Augusta Steven E. Cope, Esq. - Portland Rick Dacri – Kennebunk Mary A. Davis, Esq. - Portland Kristina M. Donovan, Esq. - Auburn Susan E. Driscoll, Esq. – Kennebunk Arthur H. Dumas, Esq. - Sanford Thomas P. Elias, Esq. – York Philip D. Fearon – Saco Jeffrey William Fitch - Bangor Carrie Folsom Esq. - Lewiston Sandra Hodge – Alna

Naomi H. Honeth, Esq. – Portland Neil D. Jamieson, Jr., Esq. - Saco Blair A. Jones, Esq. - Portland Dennis L. Jones, Esq. - Farmingdale Heidi J. Kinney - Orrington Michael J. Levey, Esq. - Winthrop William P. Logan, Esq. - Augusta F. Todd Lowell, Esq. – Bangor Nancy Macirowski, Esq. – Augusta Peter T. Marchesi, Esq. - Waterville Jon S. Oxman, Esq. – Auburn Lori M. Pelletier – Kennebunk Michael R. Poulin, Esg. – Auburn Michael B. Reynolds - Raymond Daniel J. Stevens, Esq. - Augusta Timothy C. Woodcock, Esq. - Bangor

SPECIAL RECOGNITION

The following commission members' service ended in 2016:

FEE ARBITRATION COMMISSION

Edmond J. Bearor, Esq. – Bangor Rebecca A. Cayford, Esq. – Skowhegan Michael J. Levey, Esq. – Winthrop John S. Oxman, Esq. – Auburn

GRIEVANCE COMMISSION

John Alfano – Biddeford

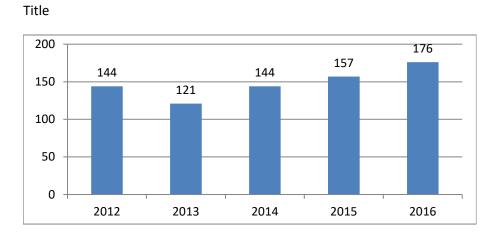
PROFESSIONAL ETHICS COMMISSION

~

Rita M. Farry, Esq. – Westbrook Robert J. Stolt, Esq.– Augusta Allan A. Toubman, Esq.- Rockland

GRIEVANCE COMMISSION FILES

| Year | Total | Variance |
|------|-------|----------|
| 2012 | 144 | -15.29% |
| 2013 | 121 | -15.97% |
| 2014 | 144 | 19.01% |
| 2015 | 157 | 9.03% |
| 2016 | 176 | 12.10% |



Respondents by County

| | 2 | 012 | 2013 | | 2014 | | 2 | 014 | 2016 | |
|--------------|-----|--------|------|--------|------|--------|-----|--------|------|--------|
| Androscoggin | 9 | 6.25% | 7 | 5.79% | 13 | 8.97% | 13 | 8.28% | 16 | 9.09% |
| Aroostook | 4 | 2.78% | 10 | 8.26% | 5 | 3.45% | 4 | 2.55% | 7 | 3.98% |
| Cumberland | 64 | 44.44% | 27 | 22.31% | 33 | 22.76% | 54 | 34.39% | 57 | 32.39% |
| Franklin | 2 | 1.39% | 4 | 3.31% | 2 | 1.38% | 0 | 0% | 2 | 1.14% |
| Hancock | 3 | 2.08% | 4 | 3.31% | 8 | 5.52% | 7 | 4.46% | 3 | 1.70% |
| Kennebec | 7 | 4.86% | 6 | 4.96% | 19 | 13.10% | 16 | 10.19% | 17 | 9.66% |
| Knox | 3 | 2.08% | 6 | 4.96% | 5 | 3.45% | 10 | 6.37% | 5 | 2.84% |
| Lincoln | 3 | 2.08% | 4 | 3.31% | 2 | 1.38% | 0 | 0% | 4 | 2.27% |
| Oxford | 2 | 1.39% | 0 | 0% | 3 | 2.07% | 5 | 3.18% | 9 | 5.11% |
| Penobscot | 20 | 13.89% | 18 | 14.88% | 18 | 12.41% | 9 | 5.73% | 14 | 7.95% |
| Piscataquis | 0 | 0% | 2 | 1.65% | 0 | 0% | 0 | 0% | 0 | 0% |
| Sagadahoc | 1 | 0.69% | 3 | 2.48% | 5 | 3.45% | 1 | 0.64% | 5 | 2.84% |
| Somerset | 2 | 1.39% | 1 | 0.83% | 0 | 0% | 3 | 1.91% | 2 | 1.14% |
| Waldo | 2 | 1.39% | 0 | 0% | 1 | 0.69% | 10 | 6.37% | 2 | 1.14% |
| Washington | 0 | 0% | 2 | 1.65% | 1 | 0.69% | 0 | 0% | 2 | 1.14% |
| York | 11 | 7.64% | 15 | 12.40% | 17 | 11.72% | 11 | 7.01% | 15 | 8.52% |
| Out-of-State | 11 | 7.64% | 12 | 9.92% | 13 | 8.97% | 14 | 8.92% | 16 | 9.09% |
| Total: | 144 | | 121 | | 145 | | 157 | | 176 | |

GRIEVANCE COMMISSION FILES

Area of Law

| | 20 |)12 | 20 | 013 | 20 | 2014 | | 2015 | | 2016 | |
|----------------------------|-----|--------|-----|--------|-----|--------|-----|--------|-----|--------|--|
| Administrative | 0 | 0% | 0 | 0% | 0 | 0% | 18 | 11.46% | 0 | 0% | |
| Admin./Municipal | 1 | 0.69% | 3 | 2.48% | 2 | 1.38% | 2 | 1.27% | 1 | 0.57% | |
| Appellate | 1 | 0.69% | 0 | 0% | 0 | 0% | 0 | 0% | 1 | 0.57% | |
| Bankruptcy | 5 | 3.47% | 4 | 3.31% | 3 | 2.07% | 5 | 3.18% | 8 | 4.55% | |
| Child Protection | 1 | 0.69% | 2 | 1.65% | 2 | 1.38% | 0 | 0% | 2 | 1.14% | |
| Civil Rights | 0 | 0% | 1 | 0.83% | 0 | 0% | 0 | 0% | 0 | 0% | |
| Collections | 4 | 2.78% | 3 | 2.48% | 0 | 0% | 2 | 1.27% | 1 | 0.57% | |
| Commercial/Business | 11 | 7.64% | 2 | 1.65% | 2 | 1.38% | 3 | 1.91% | 2 | 1.14% | |
| Contracts/Consumer | 1 | 0.69% | 1 | 0.83% | 2 | 1.38% | 4 | 2.55% | 3 | 1.70% | |
| Corporate | 1 | 0.69% | 1 | 0.83% | 0 | 0% | 0 | 0% | 0 | 0% | |
| Criminal Conviction | 0 | 0% | 1 | 0.83% | 1 | 0.69% | 0 | 0% | 0 | 0% | |
| Criminal | 19 | 13.19% | 13 | 10.74% | 24 | 16.55% | 23 | 14.65% | 30 | 17.05% | |
| Elder | 0 | 0% | 0 | 0% | 0 | 0% | 1 | 0.64% | 0 | 0% | |
| Election | 0 | 0% | 1 | 0.83% | 0 | 0% | 0 | 0% | 1 | 0.57% | |
| Employment | 3 | 2.08% | 0 | 0% | 1 | 0.69% | 3 | 1.91% | 1 | 0.57% | |
| Family | 38 | 26.39% | 29 | 23.97% | 34 | 23.45% | 25 | 15.92% | 34 | 19.32% | |
| Foreclosure Law | 3 | 2.08% | 1 | 0.83% | 1 | 0.69% | 5 | 3.18% | 2 | 1.14% | |
| General Practice | 5 | 3.47% | 6 | 4.96% | 21 | 14.48% | 3 | 1.91% | 8 | 4.55% | |
| Health | 0 | 0% | 1 | 0.83% | 0 | 0% | 0 | 0% | 2 | 1.14% | |
| Immigration | 0 | 0% | 1 | 0.83% | 4 | 2.76% | 1 | 0.64% | 0 | 0% | |
| Insurance | 0 | 0% | 2 | 1.65% | 0 | 0% | 1 | 0.64% | 0 | 0% | |
| Landlord/Tenant | 1 | 0.69% | 16 | 13.22% | 1 | 0.69% | 2 | 1.27% | 4 | 2.27% | |
| Practice Management | 13 | 9.03% | 0 | 0% | 2 | 1.38% | 1 | 0.64% | 1 | 0.57% | |
| Litigation/Civil | 0 | 0% | 0 | 0% | 0 | 0% | 2 | 1.27% | 1 | 0.57% | |
| Municipal | 0 | 0% | 0 | 0% | 2 | 1.38% | 1 | 0.64% | 1 | 0.57% | |
| PFA/Harassment | 3 | 2.08% | 0 | 0% | 2 | 1.38% | 2 | 1.27% | 8 | 4.55% | |
| Real Estate | 15 | 10.42% | 14 | 11.57% | 15 | 10.34% | 14 | 8.92% | 23 | 13.07% | |
| Reinstatement | 0 | 0% | 0 | 0% | 0 | 0% | 1 | 0.64% | 0 | 0% | |
| Social Security | 1 | 0.69% | 0 | 0% | 2 | 1.38% | 2 | 1.27% | 2 | 1.14% | |
| Taxation | 0 | 0% | 0 | 0% | 1 | 0.69% | 0 | 0% | 0 | 0% | |
| Torts | 6 | 4.17% | 6 | 4.96% | 7 | 4.83% | 10 | 6.37% | 10 | 5.68% | |
| Wills/Estates/Probate | 6 | 4.17% | 11 | 9.09% | 14 | 9.66% | 16 | 10.19% | 17 | 9.66% | |
| Workers' Comp. | 3 | 2.08% | 1 | 0.83% | 2 | 1.38% | 4 | 2.55% | 0 | 0% | |
| Other/Unknown | 3 | 2.08% | 1 | 0.83% | 0 | 0% | 6 | 3.82% | 13 | 7.39% | |
| Total: | 144 | | 121 | | 145 | | 157 | | 176 | | |

GRIEVANCE COMMISSION FILES

Respondent Firm Size

| | 2012 2013 2014 | | 014 | 2 | 015 | 2016 | | | | |
|-----------------|----------------|--------|-----|--------|-----|--------|-----|--------|-----|--------|
| 1 | 64 | 44.44% | 63 | 52.07% | 65 | 44.83% | 62 | 39.49% | 72 | 40.91% |
| 2 - 5 | 42 | 29.17% | 42 | 34.71% | 52 | 35.86% | 48 | 30.57% | 67 | 38.07% |
| 6 - 9 | 10 | 6.94% | 9 | 7.44% | 7 | 4.83% | 15 | 9.55% | 13 | 7.39% |
| 10 - 19 | 7 | 4.86% | 1 | 0.83% | 7 | 4.83% | 15 | 9.55% | 11 | 6.25% |
| 20 - 49 | 7 | 4.86% | 3 | 2.48% | 5 | 3.45% | 8 | 5.10% | 5 | 2.84% |
| 50 - 99 | 0 | 0% | 0 | 0% | 2 | 1.38% | 0 | 0% | 0 | 0% |
| <u>></u> 100 | 6 | 4.17% | 0 | 0% | 0 | 0% | 4 | 2.55% | 5 | 2.84% |
| Unknown | 8 | 5.56% | 3 | 2.48% | 7 | 4.83% | 5 | 3.18% | 3 | 1.70% |
| Total: | 144 | | 121 | | 145 | | 157 | | 176 | |

Respondent Age

| | 20 | 2012 2 | | 2013 2014 | | | 2 | 015 | 2016 | |
|----------------|-----|--------|-----|-----------|-----|--------|-----|--------|------|--------|
| 29 or less | 1 | 0.69% | 0 | 0% | 0 | 0% | 4 | 2.55% | 2 | 1.14% |
| 30 - 34 | 2 | 1.39% | 8 | 6.61% | 7 | 4.83% | 11 | 7.01% | 10 | 5.68% |
| 35 - 39 | 14 | 9.72% | 7 | 5.79% | 11 | 7.59% | 14 | 8.92% | 11 | 6.25% |
| 40 - 44 | 19 | 13.19% | 19 | 15.70% | 19 | 13.10% | 16 | 10.19% | 24 | 13.64% |
| 45 - 49 | 19 | 13.19% | 11 | 9.09% | 28 | 19.31% | 14 | 8.92% | 21 | 11.93% |
| 50 - 54 | 25 | 17.36% | 17 | 14.05% | 21 | 14.48% | 15 | 9.55% | 25 | 14.20% |
| 55 - 59 | 17 | 11.81% | 18 | 14.88% | 16 | 11.03% | 18 | 11.46% | 19 | 10.80% |
| 60 - 64 | 15 | 10.42% | 19 | 15.70% | 23 | 15.86% | 36 | 22.93% | 35 | 19.89% |
| 65-69 | 22 | 15.28% | 16 | 13.22% | 13 | 8.97% | 21 | 13.38% | 18 | 10.23% |
| <u>></u> 70 | 8 | 5.56% | 6 | 4.96% | 7 | 4.83% | 8 | 5.10% | 11 | 6.25% |
| Unknown | 2 | 1.39% | 0 | 0% | 0 | 0% | 0 | 0% | 0 | 0% |
| Total: | 144 | | 121 | | 145 | | 157 | | 176 | |

Complaint Source

| | 20 | 012 | 2013 | | 2014 | | 2015 | | 2016 | |
|-------------------------|-----|--------|------|--------|------|--------|------|--------|------|--------|
| Attorney | 11 | 7.64% | 15 | 12.40% | 29 | 20% | 10 | 6.37% | 10 | 5.68% |
| Beneficiary | 0 | 0% | 0 | 0% | 0 | 0% | 7 | 4.46% | 8 | 4.55% |
| Client | 73 | 50.69% | 61 | 50.41% | 74 | 51.03% | 54 | 34.39% | 62 | 35.23% |
| Court Order | 0 | 0% | 0 | 0% | 1 | 0.69% | 1 | 0.64% | 0 | 0% |
| Judge | 0 | 0% | 3 | 2.48% | 0 | 0% | 2 | 1.27% | 1 | 0.57% |
| Law Enforcement | 0 | 0% | 0 | 0% | 0 | 0% | 0 | 0% | 0 | 0% |
| Opposing Counsel | 0 | 0% | 2 | 1.65% | 5 | 3.45% | 4 | 2.55% | 2 | 1.14% |
| Opposing Party | 29 | 20.14% | 16 | 13.22% | 9 | 6.21% | 34 | 21.66% | 64 | 36.36% |
| Party | 0 | 0% | 0 | 0% | 0 | 0% | 2 | 1.27% | 2 | 1.14% |
| Self-Report | 0 | 0% | 0 | 0% | 0 | 0% | 2 | 1.27% | 1 | 0.57% |
| Sua Sponte | 13 | 9.03% | 20 | 16.53% | 11 | 7.59% | 22 | 14.01% | 7 | 3.98% |
| Vendor | 1 | 0.69% | 0 | 0% | 0 | 0% | 1 | 0.64% | 5 | 2.84% |
| Other | 17 | 11.81% | 4 | 3.31% | 16 | 11.03% | 18 | 11.46% | 14 | 7.95% |
| | | | | | | | | | | |
| Total: | 144 | | 121 | | 145 | | 157 | | 176 | |

GRIEVANCE COMMISSION AND COURT MATTERS

Sanction Cases by Area of Law*

| | 2 | 012 | 2013 | | 2 | 2014 | | 2015 | | 2016 | |
|-----------------------|----|---------|------|--------|------------|--------|----|--------|-----|--------|--|
| Admin. Suspension | 0 | 0% | 0 | 0% | 0 | 0% | 9 | 23.08% | 0 | 0% | |
| Admin./Municipal | 0 | 0% | 2 | 3.39% | 3 | 4.23% | 0 | 0% | 0 | 0% | |
| Appellate Law | 1 | 2.27% | 0 | 0% | 0 | 0% | 0 | 0% | 0 | 0% | |
| Bankruptcy Law | 0 | 0% | 1 | 1.69% | 1 | 1.41% | 1 | 2.56% | 0 | 0% | |
| Child Protection Law | 0 | 0% | 2 | 3.39% | 1 | 1.41% | 0 | 0% | 2 | 11.76% | |
| Collections Law | 0 | 0% | 0 | 0% | 0 | 0% | 0 | 0% | 0 | 0% | |
| Commercial/Business | 1 | 2.27% | 1 | 1.69% | 2 | 2.82% | 0 | 0% | 0 | 0% | |
| Contracts/Consumer | 0 | 0% | 1 | 1.69% | 1 | 1.41% | 0 | 0% | 0 | 0% | |
| Corporate Law | 1 | 2.27% | 0 | 0% | 0 | 0% | 0 | 0% | 0 | 0% | |
| Criminal Law | 5 | 11.36% | 4 | 6.78% | 9 | 12.68% | 2 | 5.13% | 2 | 11.76% | |
| Employment Law | 0 | 0% | 0 | о% | 0 | 0% | 2 | 5.13% | 0 | 0% | |
| Family Law | 18 | 40.91% | 8 | 13.56% | 17 | 23.94% | 3 | 7.69% | 2 | 11.76% | |
| Foreclosure Law | 0 | 0% | 1 | 1.69% | 0 | 0% | 0 | 0% | 0 | 0% | |
| General Practice | 3 | 6.82% | 5 | 8.47% | 14 | 19.72% | 6 | 15.38% | 5 | 29.41% | |
| Health Law | 0 | 0% | 0 | 0% | 0 | 0% | 0 | 0% | 1 | 5.88% | |
| Immigration | 0 | 0% | 0 | 0% | 2 | 2.82% | 0 | 0% | 0 | 0% | |
| Insurance Law | 0 | 0% | 0 | 0% | 0 | 0% | 1 | 2.56% | 0 | 0% | |
| Landlord/Tenant Law | 0 | 0% | 0 | 0% | 2 | 2.82% | 2 | 5.13% | 0 | 0% | |
| Law Practice | 8 | 18.18% | 15 | 25.42% | 1 | 1.41% | 0 | 0% | 0 | 0% | |
| Real Estate Law | 4 | 9.09% | 4 | 6.78% | 7 | 9.86% | 4 | 10.26% | 1 | 5.88% | |
| Social Security Law | 0 | 0% | 0 | 0% | 1 | 1.41% | 0 | 0% | 0 | 0% | |
| Taxation Law | 0 | 0% | 2 | 3.39% | 1 | 1.41% | 0 | 0% | 0 | 0% | |
| Torts | 1 | 2.27% | 3 | 5.08% | 2 | 2.82% | 3 | 7.69% | 1 | 5.88% | |
| Wills/Estates/Probate | 1 | 2.27% | 10 | 16.95% | 6 | 8.45% | 5 | 12.82% | 2 | 11.76% | |
| Workers' Comp. | 1 | 2.27% | 0 | 0% | 1 | 1.41% | 1 | 2.56% | 0 | 0% | |
| Other/Unknown | 0 | 0% | 0 | 0% | 0 | 0% | 0 | 0% | 1 | 5.88% | |
| Total: | 44 | | 59 | | 71 | | 39 | | 17 | | |
| Dissipling Cases by A | | f I ow* | , 07 | | ı <i>'</i> | | | | . , | | |

Discipline Cases by Area of Law*

| · · | 2 | 2012 2013 | | 2 | 2014 | | 2015 | | 2016 | |
|-----------------------|----|-----------|----|--------|------|--------|------|--------|------|--------|
| Admin. Suspension | 0 | 0% | 0 | 0% | 0 | 0% | 5 | 23.81% | 0 | 0% |
| Admin./Municipal | 0 | 0% | 2 | 5.26% | 3 | 6.67% | 0 | 0% | 0 | 0% |
| Bankruptcy Law | 0 | 0% | 1 | 2.63% | 0 | 0% | 1 | 4.76% | 0 | 0% |
| Child Protection Law | 0 | 0% | 1 | 2.63% | 0 | 0% | 0 | 0% | 0 | 0% |
| Contracts/Consumer | 0 | 0% | 0 | 0% | 1 | 2.22% | 0 | 0% | 0 | 0% |
| Criminal Law | 1 | 4.76% | 3 | 7.89% | 6 | 13.33% | 2 | 9.52% | 0 | 0% |
| Family Law | 13 | 61.90% | 5 | 13.16% | 14 | 31.11% | 0 | 0% | 2 | 28.57% |
| General Practice | 3 | 14.29% | 4 | 10.53% | 9 | 20% | 6 | 28.57% | 3 | 42.86% |
| Immigration | 0 | 0% | 0 | 0% | 1 | 2.22% | 0 | 0% | 0 | 0% |
| Landlord/Tenant Law | 0 | 0% | 0 | 0% | 1 | 2.22% | 0 | 0% | 0 | 0% |
| Law Practice | 2 | 9.52% | 12 | 31.58% | 1 | 2.22% | 0 | 0% | 0 | 0% |
| Real Estate Law | 1 | 4.76% | 0 | 0% | 3 | 6.67% | 1 | 4.76% | 0 | 0% |
| Taxation Law | 0 | 0% | 2 | 5.26% | 1 | 2.22% | 0 | 0% | 0 | 0% |
| Torts | 0 | 0% | 1 | 2.63% | 2 | 4.44% | 1 | 4.76% | 0 | 0% |
| Wills/Estates/Probate | 0 | 0% | 7 | 18.42% | 3 | 6.67% | 4 | 19.05% | 1 | 14.29% |
| Workers' Comp. | 1 | 4.76% | 0 | 0% | 0 | 0% | 1 | 4.76% | 0 | 0% |
| Other/Unknown | 0 | 0% | 0 | 0% | 0 | 0% | 0 | 0% | 1 | 14.29% |
| | | | | | | | | | | |
| Total: | 21 | | 38 | | 45 | | 21 | | 7 | |

*Sanction Types: Dismissal with Warning, Admonition, Reprimand, Suspension, and Disbarment **Discipline Types: Reprimand, Suspension, and Disbarment

GRIEVANCE COMMISSION AND COURT MATTERS

FINAL DISPOSITION

| Bar Counsel | 2012 | 2013 | 2014 | 2015 | 2016 |
|---|------------|------|------|------|------|
| BCF: Dismissal (Investigation) | 104 | 83 | 105 | 33 | 0 |
| BCF: Dismissal (No Investigation) | 39 | 36 | 46 | 20 | 0 |
| GCF: Dismissal (Investigation) | 0 | 0 | 0 | 76 | 87 |
| GCF: Dismissal (No Investigation) | 0 | 0 | 0 | 16 | 30 |
| Grievance Commission | | | | | |
| Case Review Dismissal | 102 | 66 | 90 | 19 | 0 |
| Case Review Dismissal with Warni | ng 20 | 15 | 21 | 13 | 9 |
| Hearing Dismissal | 0 | 1 | 1 | 0 | 0 |
| Hearing Dismissal with Warning | 3 | 6 | 3 | 0 | 0 |
| Hearing Admonition | 0 | 0 | 2 | 5 | 1 |
| Hearing Reprimand | 6 | 10 | 16 | 9 | 1 |
| Hearing Reprimand/Probation | 0 | 0 | 3 | 1 | 0 |
| Single Justice/Law Court | | | | | |
| Disbarment | 0 | 1 | 0 | 0 | 0 |
| Dismissal | 1 | 0 | 1 | 0 | 0 |
| Reciprocal Disbarment | 1 | 0 | 0 | 1 | 0 |
| Reciprocal Reprimand | 0 | 1 | 0 | 1 | 0 |
| Reciprocal Suspension | 1 | 1 | 1 | 2 | 1 |
| Reinstatement Approved | | | | | |
| Administrative | 6 | 2 | 2 | 2 | 6 |
| Discipline | 0 | 0 | 1 | 0 | 0 |
| Reinstatement Denied | | | | | |
| Administrative | 0 | 1 | 0 | 0 | 0 |
| Discipline | 0 | 0 | 0 | 0 | 0 |
| Reprimand | 3 | 2 | 0 | 0 | 0 |
| Surrender | 5 | 3 | 1 | 2 | 0 |
| Suspension | 8 | 9 | 13 | 0 | 0 |
| Suspended Suspension | 1 | 4 | 1 | 0 | 0 |
| Suspended Suspension/Probation | 0 | 0 | 0 | 1 | 0 |
| Suspended Suspension/Probation with Monitoring | 0 | 0 | 1 | 1 | 1 |
| Temporary Suspension | 3 | 13 | 0 | О | 0 |
| Board Dismissal | 0 | 1 | 0 | 1 | 0 |
| | Total: 303 | 255 | 308 | 203 | 136 |

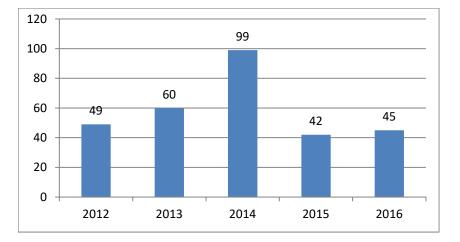
}

GRIEVANCE COMMISSION AND COURT MATTERS

FINAL DISPOSITION - DISTINCT RESPONDENTS

| Bar Counsel | 2012 | 2013 | 2014 | 2015 | 2016 |
|---|------|------|------|------|------|
| BCF: Dismissal (Investigation) | 97 | 80 | 94 | 31 | 0 |
| BCF: Dismissal (No Investigation) | 34 | 35 | 43 | 20 | 0 |
| GCF: Dismissal (Investigation) | 0 | 0 | 0 | 70 | 82 |
| GCF: Dismissal (No Investigation) | 0 | 0 | 0 | 15 | 29 |
| Grievance Commission | | | | | |
| Case Review Dismissal | 90 | 61 | 84 | 18 | 0 |
| Case Review Dismissal with Warning | 19 | 15 | 21 | 13 | 9 |
| Hearing Dismissal | 0 | 1 | 1 | 0 | 0 |
| Hearing Dismissal with Warning | 3 | 6 | 3 | 0 | 0 |
| Hearing Admonition | 0 | 0 | 2 | 5 | 1 |
| Hearing Reprimand | 6 | 10 | 14 | 9 | 1 |
| Hearing Reprimand/Probation | 0 | 0 | 2 | 1 | 0 |
| Single Justice/Law Court | | | | | |
| Disbarment | 0 | 1 | 0 | 0 | 0 |
| Dismissal | 1 | 0 | 1 | 0 | 0 |
| Reciprocal Disbarment | 1 | 0 | 0 | 1 | 0 |
| Reciprocal Reprimand | 0 | 1 | 0 | 1 | 0 |
| Reciprocal Suspension | 1 | 1 | 1 | 2 | 1 |
| Reinstatement Approved | | | | | |
| Administrative | 6 | 2 | 2 | 2 | 6 |
| Discipline | 0 | 0 | 1 | 0 | 0 |
| Reinstatement Denied | | | | | |
| Administrative | 0 | 1 | 0 | 0 | 0 |
| Discipline | 0 | 0 | 0 | 0 | 0 |
| Reprimand | 2 | 1 | 0 | 0 | 0 |
| Surrender | 3 | 3 | 1 | 2 | 2 |
| Suspension | 3 | 3 | 3 | 0 | 0 |
| Suspended Suspension | 1 | 2 | 1 | 0 | 0 |
| Suspended Suspension/Probation | 0 | 0 | 0 | 1 | 0 |
| Suspended Suspension/Probation with Monitoring | 0 | 0 | 1 | 1 | 1 |
| Temporary Suspension | 2 | 5 | 0 | 0 | 0 |
| Board Dismissal | 0 | 1 | 0 | 0 | 0 |
| Total: | 269 | 229 | 275 | 192 | 132 |

| Year | Total | Variance |
|------|-------|----------|
| 2012 | 49 | -19.67 |
| 2013 | 60 | 22.45% |
| 2014 | 99 | 65.00% |
| 2015 | 42 | -57.58% |
| 2016 | 45 | -7.14% |



Respondents by County

| | 2012 | 2013 | 2014 | 2015 | 2016 | |
|--------------|-----------|-----------|-----------|-----------|----------------------|--|
| Androscoggin | 4 8.16% | 8 13.33% | 23 23.23% | 9 21.43% | ^{13.33%} | |
| Aroostook | 3 6.12% | 2 3.33% | 2 2.02% | 0 0% | 1 ^{2.22%} | |
| Cumberland | 14 28.57% | 16 26.67% | 13 13.13% | 17 40.48% | 17 ^{37.78%} | |
| Franklin | 3 6.12% | 1 1.67% | 2 2.02% | 0 0% | 0 0% | |
| Hancock | 1 2.04% | 1 1.67% | 1 1.01% | 0 0% | 1 2.22% | |
| Kennebec | 6 12.24% | 4 6.67% | 13 13.13% | 2 4.76% | 3 6.67% | |
| Knox | 0 0% | 3 5.00% | 0 0% | 2 4.76% | 2 4.44% | |
| Lincoln | 1 2.04% | 2 3.33% | 1 1.01% | 0 0% | 2 4.44% | |
| Oxford | 0 0% | 1 1.67% | 2 2.02% | 2 4.76% | 3 6.67% | |
| Penobscot | 7 14.29% | 10 16.67% | 18 18.18% | 4 9.52% | 4 ^{8.89%} | |
| Piscataquis | 0 0% | 0 0% | 0 0% | 0 0% | 0 0% | |
| Sagadahoc | 3 6.12% | 2 3.33% | 1 1.01% | 0 0% | 0 0% | |
| Somerset | 1 2.04% | 1 1.67% | 1 1.01% | 0 0% | 0 0% | |
| Waldo | 0 0% | 0 0% | 1 1.01% | 0 0% | 0 0% | |
| Washington | 1 2.04% | 0 0% | 0 0% | 0 0% | 1 2.22% | |
| York | 2 4.08% | 8 13.33% | 13 13.13% | 6 14.29% | 4 ^{8.89%} | |
| Out-of-State | 3 6.12% | 1 1.67% | 8 8.08% | 0 0% | 1 2.22% | |
| | | | | | | |
| Total: | 49 | 60 | 99 | 42 | 45 | |

Respondent Firm Size

| | 2012 | 2013 | 2014 | 2015 | 2016 |
|-----------------|-----------------------|-----------|-----------|-----------|----------------------|
| 1 | 24 4 ^{8.98%} | 24 40% | 63 63.64% | 20 47.62% | 16 ^{35.56%} |
| 2 - 5 | 15 30.61% | 21 35.00% | 30 30.30% | 16 38.10% | 18 ^{40%} |
| 6 - 9 | 0 0% | 4 6.67% | 5 5.05% | 2 4.76% | 3 6.67% |
| 10 - 19 | 7 14.29% | 7 11.67% | 0 0% | 2 4.76% | 3 6.67% |
| 20 - 49 | 0 0% | 3 5.00% | 0 0% | 1 2.38% | 4 8.89% |
| 50 - 99 | 1 2.04% | 0 0% | 0 0% | 0 0% | 0 0% |
| <u>></u> 100 | 1 2.04% | 0 0% | 0 0% | 0 0% | 1 ^{2.22%} |
| Unknown | 1 2.04% | 1 1.67% | 1 1.01% | 1 2.38% | 0 0% |
| | | | | | |
| Total: | 49 | 60 | 99 | 42 | 45 |

Respondent Age

| | 2012 | 2013 | 2014 | 2015 | 2016 |
|----------------|----------------------|--------------------|----------------------|--------------------|---------------------|
| 29 or less | 0 0% | 2 3.33% | 0 0% | 0 0% | 0 0% |
| 30 - 34 | 1 2.04% | 5 8.33% | 4 4.04% | 1 2.38% | 0 0% |
| 35 - 39 | 3 6.12% | 4 6.67% | 9 9.09% | 1 ^{2.38%} | 4 ^{8.89%} |
| 40 - 44 | 8 16.33% | 12 ^{20%} | 7 ^{7.07%} | 2 4.76% | 2 4.44% |
| 45 - 49 | 3 6.12% | 7 11.67% | 13 ^{13.13%} | 3 7.14% | 0 0% |
| 50 - 54 | 4 8.16% | 4 6.67% | 6 6.06% | 3 7.14% | 7 ^{15.56%} |
| 55 - 59 | 9 18.37% | 6 10% | 21 ^{21.21%} | 10 23.81% | 7 ^{15.56%} |
| 60 - 64 | 4 8.16% | 8 13.33% | 12 ^{12.12%} | 10 23.81% | 4 ^{8.89%} |
| 65-69 | 12 ^{24.49%} | 5 8.33% | 20 20.20% | 7 16.67% | 6 ^{13.33%} |
| <u>></u> 70 | 4 8.16% | 6 10% | 7 7.07% | 5 11.90% | 9 20% |
| Unknown | 1 2.04% | 1 ^{1.67%} | 0 0% | 0 0% | 6 ^{13.33%} |
| | | | | | |
| Total: | 49 | 60 | 99 | 42 | 45 |

Complaint Source

_

| | 2 | 012 | 20132 | | 2 | 2014 2015 | | 2015 | 2016 | |
|-----------------------|----|--------|-------|--------|----|-----------|----|--------|------|--------|
| Attorney | 2 | 4.08% | 1 | 1.67% | 3 | 3.03% | 0 | 0% | 0 | 0% |
| Beneficiary | 0 | 0% | 0 | 0% | 1 | 1.01% | 0 | 0% | 1 | 2.22% |
| Client | 41 | 83.67% | 53 | 88.33% | 90 | 90.91% | 39 | 92.86% | 38 | 84.44% |
| Opposing Party | 1 | 2.04% | 1 | 1.67% | 0 | 0% | 0 | 0% | 1 | 2.22% |
| Vendor | 0 | 0% | 0 | 0% | 0 | 0% | 0 | 0% | 0 | 0% |
| Other | 5 | 10.20% | 5 | 8.33% | 5 | 5.05% | 3 | 7.14% | 5 | 11.11% |
| | | | | | | | | | | |
| Total: | 49 | | 60 | | 99 | | 42 | | 45 | |

Area of Law

| | 2 | 012 | 2 | 013 | 2 | 014 | 2 | 015 | 2 | .016 |
|---------------------------|----|--------|----|--------|----|--------|----|--------|----|--------|
| Admin./Municipal | 1 | 2.04% | 1 | 1.67% | 2 | 2.02% | 2 | 4.76% | 0 | 0% |
| Banking | 0 | 0% | 0 | 0% | 0 | 0% | 1 | 2.38% | 0 | 0% |
| Bankruptcy | 3 | 6.12% | 0 | 0% | 3 | 3.03% | 3 | 7.14% | 2 | 4.44% |
| Civil Rights | 0 | 0% | 1 | 1.67% | 0 | 0% | 0 | 0% | 0 | 0% |
| Collections | 0 | 0% | 0 | 0% | 0 | 0% | 0 | 0% | 1 | 2.22% |
| Commercial/Business | 3 | 6.12% | 2 | 3.33% | 1 | 1.01% | 1 | 2.38% | 3 | 6.67% |
| Contracts/Consumer | 2 | 4.08% | 0 | 0% | 1 | 1.01% | 0 | 0% | 0 | 0% |
| Corporate | 1 | 2.04% | 1 | 1.67% | 0 | 0% | 0 | 0% | 0 | 0% |
| Criminal | 7 | 14.29% | 5 | 8.33% | 17 | 17.17% | 4 | 9.52% | 8 | 17.78% |
| Education | 0 | 0% | 1 | 1.67% | 0 | 0% | 0 | 0% | 0 | 0% |
| Employment | 0 | 0% | 4 | 6.67% | 1 | 1.01% | 0 | 0% | 3 | 6.67% |
| Family | 14 | 28.57% | 24 | 40% | 38 | 38.38% | 13 | 30.95% | 10 | 22.22% |
| Foreclosure | 0 | 0% | 0 | 0% | 0 | 0% | 1 | 2.38% | 0 | 0% |
| General Practice | 0 | 0% | 0 | 0% | 0 | 0% | 0 | 0% | 1 | 2.22% |
| Health Law | 0 | 0% | 0 | 0% | 0 | 0% | 1 | 0% | 0 | 0% |
| Immigration | 0 | 0% | 0 | 0% | 0 | 0% | 1 | 2.38% | 0 | 0% |
| Insurance | 1 | 2.04% | 2 | 3.33% | 0 | 0% | 0 | 0% | 1 | 2.22% |
| Landlord/Tenant | 1 | 2.04% | 0 | 0% | 2 | 2.02% | 3 | 7.14% | 0 | 0% |
| Litigation/Civil Practice | 0 | 0% | 0 | 0% | 0 | 0% | 0 | 0% | 1 | 2.22% |
| PFA/Harassment | 1 | 2.04% | 0 | 0% | 2 | 2.02% | 0 | 0% | 1 | 2.22% |
| Real Estate | 10 | 20.41% | 8 | 13.33% | 8 | 8.08% | 6 | 14.29% | 6 | 13.33% |
| Social Security | 1 | 2.04% | 1 | 1.67% | 3 | 3.03% | 0 | 0% | 1 | 2.22% |
| Taxation | 0 | 0% | 1 | 1.67% | 0 | 0% | 0 | 0% | 0 | 0% |
| Torts | 1 | 2.04% | 2 | 3.33% | 4 | 4.04% | 2 | 4.76% | 2 | 4.44% |
| Wills/Estates/Probate | 0 | 0% | 5 | 8.33% | 12 | 12.12% | 2 | 4.76% | 3 | 6.67% |
| Workers' Comp. | 1 | 2.04% | 1 | 1.67% | 1 | 1.01% | 0 | 0% | 1 | 2.22% |
| Other/Unknown | 2 | 4.08% | 1 | 1.67% | 4 | 4.04% | 2 | 4.76% | 1 | 2.22% |
| | | | | | | | | | | |
| Total: | 49 | | 60 | | 99 | | 42 | | 45 | |

Final Disposition

| Final Disposition | | | | | |
|--------------------------|------|------|------|------|------|
| | 2012 | 2013 | 2014 | 2015 | 2016 |
| Award to Respondent | 11 | 13 | 27 | 11 | 6 |
| Award to Petitioner | 15 | 24 | 22 | 11 | 9 |
| Administrative Dismissal | 23 | 23 | 50 | 19 | 14 |
| | | | | | |
| Total: | 49 | 60 | 99 | 41 | 29 |

-

| | 20 | 012 | 20 | 013 | 20 | 014 | 20 | 015 | 20 | 16 |
|---------------------------|------|--------|------|--------|------|--------|------|--------|------|-----------|
| Resident Attorneys | | | | | | | | | 3818 | 71.78% |
| Active | 3754 | 71.85% | 3807 | 72.02% | 3828 | 72.12% | 3813 | 71.92% | 5 | 0.09% |
| Emeritus | 2 | 0.04% | 3 | 0.06% | 5 | 0.09% | 5 | 0.09% | 12 | 0.23% |
| Federal Judiciary | 0 | 0% | 10 | 0.19% | 12 | 0.23% | 12 | 0.23% | 74 | 1.39% |
| Maine Judiciary | 82 | 1.57% | 68 | 1.29% | 69 | 1.30% | 67 | 1.26% | 30 | 0.56% |
| Law Clerk | 26 | 0.50% | 25 | 0.47% | 30 | 0.57% | 28 | 0.53% | 3939 | 74.06% |
| Subtotal: | 3864 | 73.95% | 3913 | 74.03% | 3944 | 74.30% | 3925 | 74.03% | | |
| Non - Resident Attor | neys | | | | | | | | | |
| Active | 1360 | 26.03% | 1366 | 25.84% | 1361 | 25.64% | 1375 | 25.93% | 1377 | 25.89% |
| Law Clerk | 1 | 0.02% | 7 | 0.13% | 3 | 0.06% | 2 | 0.04% | 3 | 0.06% |
| Subtotal: | 1361 | 26.05% | 1373 | 25.97% | 1364 | 25.70% | 1377 | 25.97% | 1380 | 25.94% |
| Total | 5225 | | 5286 | | 5308 | | 5302 | | 5319 | |
| Prior Year Variance | 69 | 1.34% | 61 | 1.17% | 22 | 0.42% | -6 | -0.11% | 17 | 0.32% |

5308 5302 5319 **10 Year Registration Trend**

Age Breakdown

| 5302 | |
|------|---|
| 381 | 7.19% |
| 566 | 10.68% |
| 749 | 14.13% |
| 772 | 14.56% |
| 644 | 12.15% |
| 586 | 11.05% |
| 471 | 8.88% |
| 496 | 9.35% |
| 444 | 8.37% |
| 193 | 3.64% |
| | 444 496 471 586 644 772 749 566 381 |

Years Admitted to Practice

| 5 or Less Years | 780 | 14.71% | 41 to 45 Years | 295 | 5.56% |
|-----------------|-----|--------|----------------|-----|-------|
| 6 to 10 Years | 681 | 12.84% | 46 to 50 Years | 94 | 1.77% |
| 11 to 15 Years | 587 | 11.07% | 51 to 55 Years | 34 | 0.64% |
| 16 to 20 Years | 583 | 11.00% | 56 to 60 Years | 14 | 0.26% |
| 21 to 25 Years | 583 | 11.00% | 61 to 65 Years | 9 | 0.17% |
| 26 to 30 Years | 698 | 13.16% | 66 to 70 Years | 6 | 0.11% |
| 31 to 35 Years | 507 | 9.56% | 71 to 75 Years | 0 | 0% |
| 36 to 40 Years | 450 | 8.49% | 76 to 80 Years | 1 | 0.02% |

County Demographics

| | 2012 | | 20 | 013 | 20 | 014 | 20 | 015 | 20 | 016 |
|--------------|-------------|--------|------|--------|------|--------|------|--------|------|--------|
| Androscoggin | 202 | 3.87% | 208 | 3.93% | 208 | 3.92% | 209 | 3.94% | 205 | 3.84% |
| Aroostook | 75 | 1.44% | 74 | 1.40% | 72 | 1.36% | 75 | 1.41% | 75 | 1.41% |
| Cumberland | 1916 | 36.67% | 1948 | 36.85% | 1976 | 37.23% | 1987 | 37.48% | 2008 | 37.88% |
| Franklin | 36 | 0.69% | 33 | 0.62% | 31 | 0.58% | 27 | 0.51% | 28 | 0.53% |
| Hancock | 101 | 1.93% | 109 | 2.06% | 106 | 2.00% | 104 | 1.96% | 104 | 1.96% |
| Kennebec | 472 | 9.03% | 489 | 9.25% | 499 | 9.40% | 487 | 9.19% | 468 | 8.87% |
| Knox | 105 | 2.01% | 107 | 2.02% | 105 | 1.98% | 106 | 2.00% | 103 | 1.94% |
| Lincoln | 79 | 1.51% | 75 | 1.42% | 73 | 1.38% | 74 | 1.40% | 72 | 1.35% |
| Oxford | 41 | 0.78% | 41 | 0.78% | 43 | 0.81% | 42 | 0.79% | 45 | 0.83% |
| Penobscot | 347 | 6.64% | 344 | 6.51% | 347 | 6.54% | 348 | 6.56% | 342 | 6.39% |
| Piscataquis | 9 | 0.17% | 9 | 0.17% | 10 | 0.19% | 8 | 0.15% | 8 | 0.15% |
| Sagadahoc | 92 | 1.76% | 89 | 1.68% | 85 | 1.60% | 87 | 1.64% | 87 | 1.62% |
| Somerset | 41 | 0.78% | 41 | 0.78% | 38 | 0.72% | 36 | 0.68% | 35 | 0.66% |
| Waldo | 38 | 0.73% | 38 | 0.72% | 39 | 0.73% | 37 | 0.70% | 41 | 0.73% |
| Washington | 30 | 0.57% | 34 | 0.64% | 35 | 0.66% | 35 | 0.66% | 33 | 0.64% |
| York | 298 | 5.70% | 306 | 5.79% | 310 | 5.84% | 303 | 5.71% | 315 | 5.90% |
| Out-of-State | 1343 | 25.70% | 1341 | 25.37% | 1331 | 25.08% | 1337 | 25.22% | 1350 | 25.31% |
| | | | | | | | | | | |
| Total: | 5225 | | 5286 | | 5308 | | 5302 | | 5319 | |

County Demographics – Variance over Prior Year

| | 20 | 12 | 20 | 013 | 20 | 014 | 20 | 015 | 20 | 16 |
|--------------|------|--------|------|--------|------|--------|------|--------|------|-----------|
| Androscoggin | 202 | -7.76% | 208 | 2.97% | 208 | 0% | 209 | 0.48% | 205 | -1.91% |
| Aroostook | 75 | -3.85% | 74 | -1.33% | 72 | -2.70% | 75 | 4.17% | 75 | 0% |
| Cumberland | 1916 | 0.95% | 1948 | 1.67% | 1976 | 1.44% | 1987 | 0.56% | 2008 | 1.06% |
| Franklin | 36 | 9.09% | 33 | -8.33% | 31 | -6.06% | 27 | 12.90% | 28 | 3.70% |
| Hancock | 101 | 1.00% | 109 | 7.92% | 106 | -2.75% | 104 | -1.89% | 104 | 0% |
| Kennebec | 472 | 0.21% | 489 | 3.60% | 499 | 2.04% | 487 | -2.40% | 468 | -3.90% |
| Knox | 105 | 3.96% | 107 | 1.90% | 105 | -1.87% | 106 | 0.95% | 103 | -2.83% |
| Lincoln | 79 | 0% | 75 | -5.06% | 73 | -2.67% | 74 | 1.37% | 72 | -2.70% |
| Oxford | 41 | -2.38% | 41 | 0% | 43 | 4.88% | 42 | -2.33% | 45 | 7.14% |
| Penobscot | 347 | 2.06% | 344 | -0.86% | 347 | 0.87% | 348 | 0.29% | 342 | -1.72% |
| Piscataquis | 9 | 0% | 9 | 0% | 10 | 11.11% | 8 | -20% | 8 | 0% |
| Sagadahoc | 92 | 6.98% | 89 | -3.26% | 85 | -4.49% | 87 | 2.35% | 87 | 0% |
| Somerset | 41 | 0% | 41 | 0% | 38 | -7.32% | 36 | -5.26% | 35 | -2.78% |
| Waldo | 38 | 2.70% | 38 | 0% | 39 | 2.63% | 37 | -5.13% | 41 | 10.81% |
| Washington | 30 | -9.09% | 34 | 13.33% | 35 | 2.94% | 35 | 0% | 33 | -5.71% |
| York | 298 | 2.76% | 306 | 2.68% | 310 | 1.31% | 303 | -2.26% | 315 | 3.96% |
| Out-of-State | 1343 | 3.39% | 1341 | -0.15% | 1331 | -0.75% | 1337 | 0.45% | 1350 | 0.97% |
| Total: | 5225 | | 5286 | | 5308 | | 5302 | | 5319 | |

Firm Size

| | 2012 | 2013 | 2014 | 2015 | 2016 |
|-----------------|------------------------|-------------|------------------------|------------------------|------------------------|
| Solo | 1382 26.45% | 1419 26.84% | 1466 27.62% | 1468 27.69% | 1440 ^{27.07%} |
| 2 - 5 | 1167 ^{22.33%} | 1226 23.19% | 1262 ^{23.78%} | 1207 ^{22.76%} | 1170 22.00% |
| 6 - 9 | 416 7.96% | 419 7.93% | 425 ^{8.01%} | 467 ^{8.81%} | 482 9.06% |
| 10 - 19 | 413 7.90% | 446 8.44% | 468 8.82% | 481 9.07% | 479 |
| 20 - 49 | 39 7 7.60% | 404 7.64% | 400 7.54% | 402 7.58% | 394 7.41% |
| 50 - 99 | 239 4.57% | 247 4.67% | 201 3.79% | 211 3.98% | 240 4.51% |
| <u>></u> 100 | 467 ^{8.94%} | 479 | 531 10% | 526 9.92% | 531 9.98% |
| N/A | 744 14.24% | 646 12.22% | 555 ^{10.46%} | 540 10.18% | 583 10.96% |
| Total | : 5225 | 5286 | 5308 | 5302 | 5319 |

Practice Type

| | 20 | 012 | 20 |)13 | 20 |)14 | 20 | 015 | 20 | 016 |
|-------------------------|------|--------|------|--------|------|--------|------|--------|------|--------|
| Government | 522 | 9.99% | 547 | 10.35% | 569 | 10.72% | 576 | 10.86% | 576 | 10.83% |
| In-House | 334 | 6.39% | 334 | 6.32% | 347 | 6.54% | 374 | 7.05% | 386 | 7.26% |
| Judiciary | 73 | 1.40% | 70 | 1.32% | 92 | 1.73% | 91 | 1.72% | 96 | 1.80% |
| Law Clerk | 25 | 0.48% | 33 | 0.62% | 28 | 0.53% | 31 | 0.58% | 32 | 0.60% |
| Law School | 32 | 0.61% | 33 | 0.62% | 31 | 0.58% | 30 | 0.57% | 28 | 0.53% |
| Legal Service | 92 | 1.76% | 100 | 1.89% | 102 | 1.92% | 113 | 2.13% | 114 | 2.14% |
| Military | 13 | 0.25% | 9 | 0.17% | 9 | 0.17% | 6 | 0.11% | 7 | 0.13% |
| Private Practice | 3333 | 63.79% | 3452 | 65.30% | 3531 | 66.52% | 3470 | 65.45% | 3436 | 64.60% |
| Retired | 69 | 1.32% | 84 | 1.59% | 88 | 1.66% | 98 | 1.85% | 118 | 2.22% |
| Other | 732 | 14.01% | 624 | 11.80% | 511 | 9.63% | 513 | 9.68% | 526 | 9.89% |
| | | | | | | | | | | |
| Total: | 5225 | | 5286 | | 5308 | | 5302 | | 5319 | |

Age Demographics

| | 20 | 012 | 20 | 013 | 20 | 014 | 20 | 015 | 20 | 016 |
|----------------|------|--------|------|--------|------|--------|------|--------|------|--------|
| <u><</u> 29 | 215 | 4.11% | 209 | 3.95% | 207 | 3.90% | 193 | 3.64% | 177 | 3.33% |
| 30 - 34 | 435 | 8.33% | 445 | 8.42% | 470 | 8.85% | 444 | 8.37% | 450 | 8.46% |
| 35 - 39 | 447 | 8.56% | 463 | 8.76% | 469 | 8.84% | 496 | 9.35% | 533 | 10.02% |
| 40 - 44 | 574 | 10.99% | 534 | 10.10% | 497 | 9.36% | 471 | 8.88% | 472 | 8.87% |
| 45 - 49 | 573 | 10.97% | 584 | 11.05% | 576 | 10.85% | 586 | 11.05% | 572 | 10.75% |
| 50 - 54 | 758 | 14.51% | 714 | 13.51% | 672 | 12.66% | 644 | 12.15% | 596 | 11.21% |
| 55 - 59 | 786 | 15.04% | 789 | 14.93% | 792 | 14.92% | 772 | 14.56% | 766 | 14.40% |
| 60 - 64 | 708 | 13.55% | 710 | 13.43% | 716 | 13.49% | 749 | 14.13% | 738 | 13.87% |
| 65-69 | 469 | 8.98% | 533 | 10.08% | 561 | 10.57% | 566 | 10.68% | 573 | 10.77% |
| <u>≥</u> 70 | 260 | 4.98% | 305 | 5.77% | 348 | 6.56% | 381 | 7.19% | 442 | 8.31% |
| Total: | 5225 | | 5286 | | 5308 | | 5302 | | 5319 | |

AGE & GENDER DEMOGRAPHICS

| | 20 | 012 | 20 | 013 | 20 | 014 | 2 | 015 | 20 | 016 |
|----------------|------|--------|------|--------|------|--------|------|--------|------|--------|
| Female | | | | | | | | | | |
| <u><</u> 29 | 124 | 6.85% | 117 | 6.34% | 115 | 6.13% | 100 | 1.89% | 91 | 4.74% |
| 30 - 34 | 230 | 12.71% | 229 | 12.42% | 241 | 12.85% | 222 | 4.19% | 219 | 11.41% |
| 35 - 39 | 210 | 11.60% | 229 | 12.42% | 233 | 12.43% | 251 | 4.73% | 276 | 14.38% |
| 40 - 44 | 214 | 11.82% | 207 | 11.23% | 199 | 10.61% | 203 | 3.83% | 207 | 10.79% |
| 45 - 49 | 228 | 12.60% | 220 | 11.93% | 214 | 11.41% | 218 | 4.11% | 214 | 11.15% |
| 50 - 54 | 268 | 14.81% | 266 | 14.43% | 257 | 13.71% | 243 | 4.58% | 227 | 11.83% |
| 55 - 59 | 271 | 14.97% | 279 | 15.13% | 280 | 14.93% | 282 | 5.32% | 282 | 14.70% |
| 60 - 64 | 177 | 9.78% | 170 | 9.22% | 195 | 10.40% | 214 | 4.04% | 229 | 11.93% |
| 65 - 69 | 73 | 4.03% | 106 | 5.75% | 111 | 5.92% | 117 | 2.21% | 124 | 6.46% |
| <u>></u> 70 | 15 | 0.83% | 21 | 1.14% | 30 | 1.60% | 36 | 0.68% | 50 | 2.61% |
| Subtotal: | 1810 | | 1844 | | 1875 | | 1886 | 35.57% | 1919 | |
| | | | | | | | | | | |
| Male | | | | | | | | | | |
| <u><</u> 29 | 91 | 2.66% | 92 | 2.67% | 92 | 2.68% | 93 | 1.75% | 81 | 2.38% |
| 30 - 34 | 205 | 6.00% | 216 | 6.28% | 229 | 6.67% | 222 | 4.19% | 228 | 6.71% |
| 35 - 39 | 237 | 6.94% | 234 | 6.80% | 236 | 6.87% | 245 | 4.62% | 255 | 7.50% |
| 40 - 44 | 360 | 10.54% | 327 | 9.50% | 298 | 8.68% | 268 | 5.05% | 261 | 7.68% |
| 45 - 49 | 345 | 10.10% | 364 | 10.58% | 362 | 10.54% | 368 | 6.94% | 365 | 10.74% |
| 50 - 54 | 490 | 14.35% | 448 | 13.02% | 415 | 12.09% | 401 | 7.56% | 365 | 10.74% |
| 55 - 59 | 515 | 15.08% | 510 | 14.82% | 512 | 14.91% | 490 | 9.24% | 487 | 14.32% |
| 60 - 64 | 531 | 15.55% | 540 | 15.69% | 521 | 15.18% | 535 | 10.09% | 508 | 14.94% |
| 65 - 69 | 396 | 11.60% | 427 | 12.41% | 450 | 13.11% | 449 | 8.47% | 453 | 13.32% |
| <u>></u> 70 | 245 | 7.17% | 284 | 8.25% | 318 | 9.26% | 345 | 6.51% | 397 | 11.68% |
| Subtotal: | 3415 | | 3442 | | 3433 | | 3416 | 64.43% | 3400 | |
| | | | | | | | | | | |
| Total: | 5225 | | 5286 | | 5308 | | 5302 | | 5319 | |
| | | | | | | | | | | |

COUNTY AGE DEMOGRAPHICS

| | <u><</u> 29 | 30-34 | 35-39 | 40-44 | 45-49 | 50-54 | 55-59 | 60-64 | 65-69 | <u>></u> 70 | TOTAL |
|--------------|----------------|-------|-------|-------|-------|-------|-------|-------|-------|----------------|------------|
| Androscoggin | 7 | 25 | 19 | 23 | 25 | 11 | 25 | 27 | 25 | 18 | 205 |
| Aroostook | 2 | 4 | 7 | 9 | 5 | 9 | 3 | 11 | 9 | 16 | 75 |
| Cumberland | 79 | 187 | 229 | 202 | 197 | 231 | 256 | 273 | 211 | 143 | 2008 |
| Franklin | 0 | 0 | 3 | 2 | 3 | 1 | 3 | 5 | 5 | 6 | 28 |
| Hancock | 2 | 6 | 7 | 4 | 11 | 10 | 17 | 16 | 16 | 15 | 104 |
| Kennebec | 13 | 37 | 27 | 30 | 55 | 46 | 74 | 84 | 62 | 40 | 468 |
| Knox | 3 | 7 | 12 | 6 | 12 | 6 | 10 | 17 | 17 | 13 | 103 |
| Lincoln | 0 | 4 | 5 | 5 | 5 | 7 | 8 | 9 | 12 | 17 | 72 |
| Oxford | 1 | 2 | 7 | 3 | 1 | 4 | 12 | 4 | 7 | 4 | 45 |
| Penobscot | 15 | 32 | 26 | 17 | 37 | 38 | 62 | 46 | 44 | 25 | 342 |
| Piscataquis | 0 | 1 | 0 | 1 | 2 | 0 | 0 | 1 | 2 | 1 | 8 |
| Sagadahoc | 0 | 8 | 13 | 5 | 9 | 13 | 13 | 8 | 7 | 11 | 8 7 |
| Somerset | 0 | 4 | 2 | 1 | 3 | 3 | 6 | 6 | 7 | 3 | 35 |
| Waldo | 2 | 2 | 7 | 2 | 2 | 4 | 5 | 6 | 6 | 5 | 41 |
| Washington | 2 | 2 | 3 | 3 | 3 | 1 | 3 | 4 | 6 | 6 | 33 |
| York | 20 | 16 | 26 | 20 | 23 | 34 | 50 | 43 | 47 | 36 | 315 |
| Out-of-State | 31 | 114 | 140 | 139 | 178 | 181 | 221 | 175 | 90 | 81 | 1350 |
| Total: | 177 | 451 | 533 | 472 | 571 | 599 | 768 | 735 | 573 | 440 | 5319 |

Note: County is based on attorney's preferred mailing address.

{

COUNTY AGE DEMOGRAPHICS BY PRACTICE TYPE

| | Androscoggin | Aroostook | Cumberland | Franklin | Hancock | Kennebec | Knox | Lincoln | Oxford | Penobscot | Piscataquis | Sagadahoc | Somerset | Waldo | Washington | York | Out-of-State | Total |
|---------------------|--------------|-----------|------------------|----------|---------|-----------------|---------|---------|--------|-----------|-------------|-----------|----------|--------|------------|----------------|--------------|-----------|
| Age: <u><</u> 29 | | | | | | | | | | | | | | | | | | |
| Government | 3 | 0 | 6 | 0 | 0 | 4 | 0 | 0 | 1 | 1 | 0 | 0 | 0 | 0 | 1 | 5 | 2 | 23 |
| In-House | 0 | 0 | 6 | 0 | 0 | 0 | 0 | 0 | 0 | 0 | 0 | 0 | 0 | 1 | 0 | 1 | 1 | 9 |
| Law Clerk | 0 | 0 | 6 | 0 | 0 | 0 | 0 | 0 | 0 | 2 | 0 | 0 | 0 | 1 | 0 | 1 | 4 | 14 |
| Legal Service | 0 | 0 | 3 | 0 | 0 | 0 | 0 | 0 | 0 | 1 | 0 | 0 | 0 | 0 | 1 | 3 | 1 | 9 |
| Military | 0 | 0 | 0 | 0 | 0 | 1 | 0 | 0 | 0 | 0 | 0 | 0 | 0 | 0 | 0 | 0 | 0 | 1 |
| Private Practice | 4 | 2 | 49 | 0 | 2 | 4 | 2 | 0 | 0 | 8 | 0 | 0 | 0 | 0 | 0 | 9 | 13 | 93 |
| Other | 0 | 0 | 9 | 0 | 0 | 4 | 1 | 0 | 0 | 3 | 0 | 0 | 0 | 0 | 0 | 1 | 10 | 28 |
| Subtotal: | 7 | 2 | 79 | 0 | 2 | 13 | 3 | 0 | 1 | 15 | 0 | 0 | 0 | 2 | 2 | 20 | 31 | 177 |
| | | | | | | | | | | | | | | | | | | |
| Age: 30 - 34 | | | | | | | | | | | | | | | | | | |
| Government | 3 | 1 | 12 | 0 | 1 | 18 | 2 | 0 | 0 | 5 | 0 | 2 | 1 | 0 | 2 | 1 | 20 | 68 |
| In-House | 0 | 0 | 13 | 0 | 0 | 1 | 1 | 0 | 0 | 3 | 0 | 1 | 0 | 0 | 0 | 1 | 8 | 28 |
| Law Clerk | 0 | 0 | 7 | 0 | 0 | 1 | 0 | 0 | 0 | 0 | 0 | 0 | 0 | 0 | 0 | 0 | 0 | 8 |
| Legal Service | 0 | 0 | 8 | 0 | 0 | 2 | 0 | 0 | 0 | 1 | 0 | 1 | 0 | 0 | 0 | 0 | 3 | 15 |
| Military | 0 | 0 | 0 | 0 | 0 | 1 | 0 | 0 | 0 | 0 | 0 | 0 | 0 | 0 | 0 | 0 | 1 | 2 |
| Private Practice | 21 | 3 | 120 | 0 | 5 | 11 | 3 | 3 | 2 | 21 | 1 | 4 | 1 | 1 | 0 | 12 | 62 | 270 |
| Retired | 0 | 0 | 0 | 0 | 0 | 0 | 0 | 0 | 0 | 0 | 0 | 0 | 0 | 0 | 0 | 0 | 1 | 1 |
| Other | 1 | 0 | 27 | 0 | 0 | 3 | 1 | 1 | 0 | 2 | 0 | 0 | 2 | 1 | 0 | 2 | 19 | 59 |
| Sub-Total: | 25 | 4 | 187 | 0 | 6 | 37 | 7 | 4 | 2 | 32 | 1 | 8 | 4 | 2 | 2 | 16 | 114 | 451 |
| Age: 35 - 39 | | | | | | | | | | | | | | | | | | |
| Government | 1 | 2 | 22 | 0 | 0 | 6 | 2 | 2 | 0 | 4 | 0 | 3 | 1 | 0 | 0 | 2 | 18 | 63 |
| In-House | 0 | 0 | 16 | 1 | 0 | 3 | 0 | 0 | 0 | + 2 | 0 | 2 | 1 | 0 | 1 | 1 | 26 | 53 |
| Judiciary | 0 | 0 | 0 | 0 | 0 | 0 | 1 | 0 | 0 | 0 | 0 | 0 | 0 | 0 | 0 | 0 | 0 | 1 |
| Law Clerk | 0 | 0 | 1 | 0 | 0 | 0 | 0 | 0 | 0 | 0 | 0 | 0 | 0 | 0 | 0 | 0 | 0 | 1 |
| Law School | 0 | 0 | 1 | 0 | 0 | 0 | 0 | 0 | 0 | 0 | 0 | 0 | 0 | 0 | 0 | 0 | 0 | 1 |
| Legal Service | 3 | | 5 | 0 | 0 | | 0 | 0 | 0 | 2 | 0 | 0 | 0 | 0 | 0 | | | 21 |
| Private Practice | 3 15 | 0 | 5 151 | 2 | 6 | 3 12 | 8 | 2 | 6 | 2 16 | 0 | | 0 | | 1 | 3 17 | 5 76 | 21 329 |
| Other | 0 | 5 0 | | 2 | 1 | | 1 | 2 | 1 | 2 | 0 | 5 3 | 0 | 7 0 | 1 | | 70 15 | 329 64 |
| Sub-Total: | 19 | 7 | 33 229 | 3 | 7 | 3 2 7 | 1 12 | 5 | 7 | 2 26 | o | 3 13 | 2 | 7 | 3 | 3 26 | 15 140 | 533 |

COUNTY & AGE DEMOGRAPHICS

| | Androscoggin | Aroostook | Cumberland | Franklin | Hancock | Kennebec | Knox | Lincoln | Oxford | Penobscot | Piscataquis | Sagadahoc | Somerset | Waldo | Washington | York | Out-of-State | Total |
|------------------|--------------|-----------|------------|----------|---------|----------|------|---------|--------|------------|-------------|-----------|----------|-------|------------|------|--------------|-------------|
| Age: 40 - 44 | | | | | | | | | | | | | | | | | | |
| Government | 1 | 3 | 10 | 1 | 0 | 14 | 2 | 0 | 0 | 2 | 0 | 1 | 1 | 0 | 0 | 2 | 15 | 52 |
| In-House | 0 | 0 | 19 | 0 | 0 | 3 | 1 | 0 | 0 | 1 | 0 | 0 | 0 | 0 | 0 | 1 | 16 | 41 |
| Judiciary | 0 | 0 | 3 | 0 | 0 | 1 | 0 | 0 | 0 | 0 | 0 | 0 | 0 | 0 | 0 | 0 | 0 | 4 |
| Law Clerk | 0 | 0 | 4 | 0 | 0 | 0 | 0 | 0 | 0 | 0 | 0 | 0 | 0 | 0 | 0 | 0 | 0 | 4 |
| Law School | 0 | 0 | 2 | 0 | 0 | 0 | 0 | 0 | 0 | 0 | 0 | 0 | 0 | 0 | 0 | 0 | 1 | 3 |
| Legal Service | 0 | 0 | 5 | 0 | 0 | 3 | 0 | 0 | 0 | 1 | 0 | 0 | 0 | 0 | 0 | 0 | 4 | 13 |
| Private Practice | 20 | 6 | 135 | 1 | 3 | 8 | 2 | 4 | 3 | 11 | 1 | 3 | 0 | 2 | 2 | 15 | 82 | 298 |
| Other | 2 | 0 | 24 | 0 | 1 | 1 | 1 | 1 | 0 | 2 | 0 | 1 | 0 | 0 | 1 | 2 | 21 | 57 |
| Sub-Total: | 23 | 9 | 202 | 2 | 4 | 30 | 6 | 5 | 3 | 17 | 1 | 5 | 1 | 2 | 3 | 20 | 139 | 47 2 |
| | | | | | | | | | | | | | | | | | | |
| Age: 45 - 49 | | | | | | | | | | | | | | | | | | |
| Government | 1 | 0 | 14 | 0 | 2 | 25 | 1 | 0 | 0 | 6 | 0 | 0 | 0 | 1 | 0 | 1 | 20 | 73 |
| In-House | 2 | 0 | 25 | 1 | 1 | 4 | 0 | 1 | 0 | 4 | 0 | 1 | 0 | 0 | 0 | 1 | 28 | 68 |
| Judiciary | 1 | 0 | 0 | 0 | 0 | 1 | 0 | 1 | 0 | 1 | 0 | 0 | 0 | 0 | 1 | 2 | 1 | 4 |
| Law Clerk | 0 | 0 | 0 | 0 | 0 | 0 | 0 | 0 | 0 | 1 | 0 | 0 | 0 | 0 | 0 | 0 | 0 | 1 |
| Law School | 0 | 0 | 2 | 0 | 0 | 0 | 0 | 0 | 0 | 0 | 0 | 0 | 0 | 0 | 0 | 0 | 2 | 3 |
| Legal Service | 0 | 1 | 4 | 0 | 0 | 3 | 0 | 0 | 0 | 1 | 0 | 0 | 0 | 0 | 0 | 0 | 3 | 10 |
| Military | 0 | 0 | 1 | 0 | 0 | 0 | 0 | 0 | 0 | 0 | 0 | 0 | 0 | 0 | 0 | 0 | 2 | 4 |
| Private Practice | 19 | 4 | 115 | 2 | 8 | 19 | 9 | 3 | 1 | 16 | 2 | 8 | 3 | 1 | 2 | 18 | 105 | 345 |
| Retired | 0 | 0 | 1 | 0 | 0 | 0 | 0 | 0 | 0 | 1 | 0 | 0 | 0 | 0 | 0 | 0 | 1 | 2 |
| Other | 2 | 0 | 35 | 0 | 0 | 3 | 2 | 0 | 0 | 7 | 0 | 0 | 0 | 0 | 0 | 1 | 16 | 76 |
| Sub-Total: | 25 | 5 | 197 | 3 | 11 | 55 | 12 | 5 | 1 | 3 7 | 2 | 9 | 3 | 2 | 3 | 23 | 178 | 586 |
| | | | | | | | | | | | | | | | | | | |
| Age: 50 - 54 | | | | | | | | | | | | | | | | | | |
| Government | 0 | 0 | 21 | 1 | 0 | 23 | 1 | 1 | 0 | 6 | 0 | 1 | 1 | 0 | 0 | 4 | 15 | 74 |
| In-House | 0 | 1 | 29 | 0 | 0 | 5 | 0 | 0 | 0 | 1 | 0 | 3 | 0 | 0 | 0 | 3 | 36 | 78 |
| Judiciary | 0 | 2 | 2 | 0 | 0 | 0 | 0 | 0 | 0 | 3 | 0 | 0 | 0 | 0 | 0 | 0 | 1 | 8 |
| Law Clerk | 0 | 0 | 1 | 0 | 0 | 0 | 0 | 0 | 0 | 0 | 0 | 0 | 0 | 0 | 0 | 0 | 0 | 1 |
| Law School | 0 | 0 | 1 | 0 | 0 | 0 | 0 | 0 | 0 | 0 | 0 | 0 | 0 | 0 | 0 | 0 | 2 | 3 |
| Legal Service | 1 | 0 | 2 | 0 | 0 | 2 | 0 | 0 | 0 | 0 | 0 | 0 | 0 | 0 | 1 | 1 | 2 | 9 |
| Military | 0 | 0 | 0 | 0 | 0 | 0 | 0 | 1 | 0 | 0 | 0 | 0 | 0 | 0 | 0 | 0 | 1 | 2 |
| Private Practice | 8 | 6 | 143 | 0 | 9 | 12 | 5 | 4 | 4 | 22 | 0 | 6 | 2 | 3 | 0 | 22 | 112 | 358 |
| Retired | 0 | 0 | 1 | 0 | 0 | 0 | 0 | 0 | 0 | 0 | 0 | 0 | 0 | 0 | 0 | 0 | 0 | 1 |
| Other | 2 | 0 | 31 | 0 | 1 | 4 | 0 | 1 | 0 | 6 | 0 | 3 | 0 | 1 | 0 | 4 | 12 | 65 |
| Sub-Total: | 11 | 9 | 231 | 1 | 10 | 46 | 6 | 7 | 4 | 38 | 0 | 13 | 3 | 4 | 1 | 34 | 181 | 599 |

COUNTY & AGE DEMOGRAPHICS

| | Androscoggin | Aroostook | Cumberland | Franklin | Hancock | Kennebec | Knox | Lincoln | Oxford | Penobscot | Piscataquis | Sagadahoc | Somerset | Waldo | Washington | York | Out-of-State | Total |
|--|--------------|-----------|------------|----------|---------|----------|--------|---------|--------|-----------|-------------|-----------|----------|--------|------------|--------|--------------|----------|
| Age: 55 - 59 | | | | | | | | | | | | | | | | | | |
| Government | 4 | 1 | 19 | 0 | 1 | 45 | 0 | 0 | 2 | 6 | 0 | 1 | 1 | 1 | 0 | 2 | 17 | 100 |
| In-House | 0 | 0 | 20 | 0 | 0 | 2 | 0 | 0 | 1 | 2 | 0 | 0 | 0 | 0 | 0 | 2 | 21 | 48 |
| Judiciary | 1 | 0 | 4 | 0 | 0 | 4 | 0 | 0 | 0 | 4 | 0 | 1 | 1 | 0 | 1 | 2 | 3 | 21 |
| Law Clerk | 1 | 0 | 0 | 0 | 0 | 0 | 0 | 0 | 0 | 2 | 0 | 0 | 0 | 0 | 0 | 0 | 0 | 3 |
| Law School | 0 | 0 | 2 | 0 | 0 | 0 | 0 | 0 | 0 | 0 | 0 | 0 | 0 | 0 | 0 | 0 | 6 | 8 |
| Legal Service | 0 | 1 | 3 | 0 | 1 | 2 | 1 | 0 | 0 | 0 | 0 | 0 | 0 | 0 | 0 | 0 | 2 | 10 |
| Private Practice | 18 | 1 | 183 | 3 | 13 | 20 | 4 | 5 | 9 | 45 | 0 | 9 | 4 | 3 | 1 | 36 | 157 | 511 |
| Retired | 0 | 0 | 2 | 0 | 0 | 1 | 0 | 0 | 0 | 0 | 0 | 0 | 0 | 0 | 0 | 0 | 1 | 4 |
| Other | 1 | 0 | 23 | 0 | 2 | 0 | 5 | 3 | 0 | 3 | 0 | 2 | 0 | 1 | 1 | 8 | 14 | 63 |
| Sub-Total: | 25 | 3 | 256 | 3 | 17 | 74 | 10 | 8 | 12 | 62 | 0 | 13 | 6 | 5 | 3 | 50 | 221 | 768 |
| Age: 60 - 64 Government In-House | 1 0 | 3 1 | 18 14 | 0 0 | 1 0 | 30 1 | 1 0 | 1 1 | 1 1 | 0 0 | 0 1 | 0 0 | 0 0 | 0 1 | 0 1 | 2 1 | 14 16 | 72 38 |
| Judiciary | 1 | 1 | 8 | 0 | 1 | 6 | 1 | 0 | 0 | 1 | 0 | 0 | 2 | 0 | 0 | 3 | 1 | 25 |
| Law School | 0 | 0 | 1 | 0 | 0 | 0 | 0 | 0 | 0 | 0 | 0 | 0 | 0 | 0 | 0 | 0 | 0 | 1 |
| Legal Service | 0 | 0 | 2 | 0 | 0 | 4 | 0 | 0 | 1 | 0 | 0 | 0 | 0 | 0 | 0 | 0 | 6 | 13 |
| Private Practice | 25 | 6 | 194 | 5 | 11 | 38 | 12 | 6 | 39 | 0 | 7 | 6 | 4 | 3 | 3 | 34 | 119 | 512 |
| Retired | 0 | 0 | 7 | 0 | 1 | 1 | 1 | 1 | 0 | 0 | 0 | 0 | 0 | 0 | 0 | 3 | 4 | 18 |
| Other | 0 | 0 | 29 | 0 | 2 | 4 | 2 | 0 | 4 | 0 | 0 | 0 | 0 | 0 | 0 | 0 | 15 | 56 |
| Sub-Total: | 27 | 11 | 273 | 5 | 16 | 84 | 17 | 9 | 46 | 1 | 8 | 6 | 6 | 4 | 4 | 43 | 175 | 735 |
| Age: 65 - 69 Government | 1 | 0 | 6 | 0 | 0 | 21 | 1 | 0 | 1 | 4 | 0 | 1 | 0 | 0 | 0 | 2 | 5 | 42 |
| In-House | 0 | 0 | 8 | 0 | 0 | 3 | 0 | 0 | 0 | 1 | 0 | 0 | 0 | 0 | 0 | 2 | 7 | 21 |
| Judiciary | 0 | 1 | 6 | 0 | 0 | 2 | 0 | 2 | 0 | 3 | 1 | 1 | 0 | 0 | 2 | 1 | 1 | 20 |
| Law School | 0 | 0 | 2 | 0 | 0 | 0 | 1 | 0 | 0 | 0 | 0 | 0 | 0 | 0 | 0 | 0 | 2 | 5 |
| Legal Service | 0 | 0 | 3 | 0 | 0 | 1 | 0 | 0 | 0 | 2 | 0 | 0 | 0 | 0 | 0 | 0 | 0 | 6 |
| Private Practice | 20 | 8 | 150 | 3 | 14 | 27 | 13 | 10 | 5 | 29 | 1 | 5 | 7 | 1 | 4 | 35 | 58 | 390 |
| Retired | 3 | 0 | 12 | 1 | 1 | 3 | 1 | 0 | 1 | 3 | 0 | 0 | 0 | 2 | 0 | 2 | 8 | 37 |
| Other | 1 | 0 | 24 | 1 | 1 | 5 | 1 | 0 | 0 | 2 | 0 | 0 | 0 | 3 | 0 | 5 | 9 | 52 |
| Sub-Total: | 25 | 9 | 211 | 5 | 16 | 62 | 17 | 12 | 7 | 44 | 2 | 7 | 7 | 6 | 6 | 47 | 90 | 573 |

ŀ

COUNTY & AGE DEMOGRAPHICS

| Age: <u>></u> 70 | Androscoggin | Aroostook | Cumberland | Franklin | Hancock | Kennebec | Knox | Lincoln | Oxford | Penobscot | Piscataquis | Sagadahoc | Somerset | | Waldo | Washington | Out-of-State | Total |
|---------------------|--------------|-----------|------------|----------|---------|----------|------|---------|------------|-------------|-------------|-----------|----------|----|-------|------------|--------------|-------|
| Government | 1 | 0 | 1 | 0 | 0 | 2 | 0 | 2 | 0 | 0 | 0 | 0 | 0 | 0 | 1 | 0 | 3 | 10 |
| In-House | 0 | 0 | 2 | 0 | 0 | 0 | 0 | 0 | 0 | 0 | 0 | 0 | 0 | 0 | 0 | 0 | 1 | 3 |
| Judiciary | 0 | 0 | 6 | 0 | 0 | 1 | 0 | 0 | 0 | 0 | 0 | 0 | 0 | 0 | 0 | 0 | 1 | 8 |
| Law School | 0 | 0 | 2 | 0 | 1 | 0 | 0 | 0 | 0 | 0 | 0 | 0 | 0 | 0 | 0 | 0 | 0 | 3 |
| Legal Service | 0 | 0 | 0 | 0 | 0 | 1 | 0 | 0 | 0 | 1 | 0 | 1 | 0 | 0 | 0 | 0 | 0 | 3 |
| Private Practice | 16 | 15 | 108 | 6 | 8 | 30 | 13 | 13 | 3 | 20 | 0 | 8 | 3 | 5 | 5 | 32 | 56 | 341 |
| Retired | 0 | 0 | 19 | 0 | 5 | 5 | 0 | 1 | 1 | 3 | 1 | 2 | 0 | 0 | 0 | 4 | 14 | 55 |
| Other | 1 | 1 | 5 | 0 | 1 | 1 | 0 | 1 | 0 | 1 | 0 | 0 | 0 | 0 | 0 | 0 | 6 | 17 |
| Sub-Total: | 18 | 16 | 14 9 | 6 | 15 | 40 | 13 | 17 | 4 | 25 | 1 | 11 | 3 | 5 | 6 | 36 | 81 | 440 |
| Grand-Total: | 205 | 75 | 2008 | 28 | 104 | 468 | 103 | 72 | 8 7 | 29 7 | 15 | 85 | 35 | 39 | 33 | 315 | 1350 | 5319 |